

OF THE WORLD

System Initiative on Shaping the Future of Food Security and Agriculture

Innovation with a Purpose: The role of technology innovation in accelerating food systems transformation

Prepared in collaboration with McKinsey & Company

January 2018



Quotes

"

Innovations in technology – as well as policy, financing and business models – are essential to nourish the world in a safe, responsible and sustainable way. To improve global food security and nutrition, different players and stakeholders must come together to acknowledge gaps and share approaches for addressing them. We have an incredible opportunity to work together to use technology and innovation to create more inclusive and sustainable food systems.

"

David W. MacLennan

Chairman and Chief Executive Officer, Cargill

"

Technology has the potential to answer some of our biggest questions and help us better understand the world around us. In almost every industry, massive efforts are underway to connect our physical and digital worlds, unleashing the Fourth Industrial Revolution. We must work together to ensure that the food and agriculture sector is not left behind – and that these efforts contribute towards global food systems that benefit farmers, consumers and the planet.

"

Bernard Meyerson

Chief Innovation Officer, IBM Corporation

"

A new revolution in food has the potential to create healthy food systems that sustain our families and our planet. We have the tools and technology to create innovations that could expand dignity and justice to vulnerable populations. To this end, we must continue to build the shared capacity of businesses and philanthropies, faith institutions and state and local governments to come together to try to solve the world's toughest problems.

"

Rajiv Shah

President of the Rockefeller Foundation

"

Food today generates a heavy environmental footprint. A shift to sustainable food systems is essential and includes: sustainable production and harvest on land and at sea, integrated land-use planning, land and marine restoration, reducing food loss and waste, and shifting to low footprint diets. To achieve this we need progressive regulation, smart land-use governance, technology innovation, behavioural change and multi-stakeholder collaboration."

J Marco Lambertini

Director General of WWF International

"

Smallholder farmers produce 80% of Africa's food supplies, but they have limited access to finance, inputs, markets, information and other services. Technology innovations can overcome all these challenges – but it won't happen automatically. We need to combine innovation, investment and policy to harness the power of the Fourth Industrial Revolution to benefit smallholder farmers.

"

Ishmael Sunga

Chief Executive Officer, Southern African Confederation of Agricultural Unions (SACAU)

World Economic Forum®

© 2018 – All rights reserved. No part of this publication may be reproduced or Transmitted in any form or by any means, including Photocopying and recording, or by any information Storage and retrieval system.

Contents

Preface

- 2 Quotes
- 3 Preface
- 4 Executive summary
- 6 The need for global food systems transformation
- 9 The power of technologies in transforming food systems
- 11 Exploring the power of the 'Transformative Twelve'
- 27 Scaling technology innovations
- 31 Conclusion
- 32 Annex: Methodology notes
- 36 Acknowledgements
- 39 Endnotes and referenes



Sarita Nayyar Chief Operating Officer World Economic Forum LLC



Sean de Cleene Head of Food Security and Agriculture Initiatives World Economic Forum



Lisa Dreier Senior Advisor, Food Security and Agriculture Initiatives World Economic Forum LLC

By 2050, global food systems will need to sustainably and nutritiously feed more than 9 billion people while providing economic opportunities in both rural and urban communities. Yet our food systems are falling far short of these goals.

A systemic transformation is needed at an unprecedented speed and scale. At the same time, the Fourth Industrial Revolution is driving disruptive technology innovations across many sectors. Agriculture and food systems have been slow to benefit from these developments – the sector lags significantly behind in harnessing the power of technology and making it widely accessible.

This report aims to identify emerging technology innovations that have the potential to drive rapid progress in the sustainability, inclusivity, efficiency and health impacts of food systems to achieve the Sustainable Development Goals. It highlights the significant economic, environmental and health benefits that could be realized through the broad adoption of certain technologies and enabling actions that can support and scale them. It recognizes that technology is just one of a wide range of solutions that need to be applied in tandem to transform food systems and that a "systems leadership" approach is needed to engage all stakeholders towards that shared goal.

The "Innovation with a Purpose" project forms part of the World Economic Forum's System Initiative on Shaping the Future of Food Security and Agriculture. The initiative is one of 14 major global programmes to drive systemic change in response to complex global challenges. The initiative engages over 650 organizations in shaping a common agenda for food systems transformation and mobilizing 21 countries through partnerships catalysed by the New Vision for Agriculture (NVA) initiative. The NVA is driven by ministers, CEOs, farmer leaders, civil society, international organization leaders and other key stakeholders collaborating on over 100 value-chain projects in Africa, Asia and Latin America. We hope that the technology applications explored in this report – and the "innovation ecosystems" that enable them – will prove useful to leaders seeking to drive accelerated progress and innovation on the ground.

This report was developed in partnership with McKinsey & Company, led by Sunil Sanghvi, Pradeep Prabhala, Marla Capozzi, Joshua Katz and Antonin Picou. At the Forum, the project was led by Lisa Dreier, Saswati Bora and Caitlin O'Donnell with input from Sean de Cleene, Tania Strauss, Jim Riordan, Maria Elena Varas and Christian Kaufholz. Members of the World Economic Forum's Global Future Council on Food Security and Agriculture, as well as other leading experts and technology innovators (listed in the Annex) provided substantial input. We also gratefully acknowledge the support of the Government of the Netherlands, Global Affairs Canada, the Rockefeller Foundation and the Wellcome Trust in funding our System Initiative, including work on this report.

Executive summary

With the right enabling actions we can harness the power of technology innovation to help transform global food systems.

The need to transform food systems

Global food systems today are in need of transformation. Billions of people are poorly nourished, millions of farmers live at subsistence level, enormous amounts of food go to waste and poor farming practices are taking a toll on the environment. Achieving the Sustainable Development Goals (SDGs) by 2030 will require food systems that are inclusive, sustainable, efficient, nutritious and healthy.

Achieving a true transformation of food systems requires a holistic approach – one engaging all stakeholders and deploying a wide array of actions such as improved policy, increased investment, expanded infrastructure, farmer capacity-building, consumer behaviour change and improved resource management. Technology innovations, combined with other interventions, can play an important role in enabling and accelerating food systems transformation.

Technology innovation for food systems: emerging opportunities

Emerging technologies driven by the Fourth Industrial Revolution are disrupting many industries, bringing rapid and large-scale change. These include:

- Digital building blocks such as big data, the Internet of Things (IoT), artificial intelligence and machine learning and blockchain
- New physical systems such as autonomous vehicles, advanced robotics, additive manufacturing, advanced materials and nanotechnologies
- Advances in science such as next-generation biotechnologies and genomics, and new energy technologies

Until now, the food and agriculture sectors have been slow to harness the power of these technologies, attracting significantly lower levels of investment and inspiring fewer technology start-ups than other sectors. **Our research revealed \$14 billion in investments in 1,000 food systems-focused start-ups since 2010, while healthcare attracted \$145 billion in investment in 18,000 start-ups during the same time period.**¹

Figure 1: The 'Transformative Twelve' could deliver significant impacts to food systems by 2030 Promoting value-chain linkages Changing the shape of demand Generate up to \$200 billion of income ALTERNATIVE Reduce GhG emissions by up to 950 for farmers PROTEINS megatonnes of CO₂ eq. Reduce GhG emissions by up to 100 MOBILE SERVICE Reduce freshwater withdrawals by up to DELIVERY megatonnes of CO₂ eq. 400 billion cubic metres Reduce freshwater withdrawals by up Liberate up to 400 million hectares of land to 100 billion cubic metres FOOD SENSING TECHNOLOGIES ് റ്റം Generate up to \$70 billion of income BIG DATA AND Reduce food waste by up to 20 million FOR FOOD ADVANCED for farmers SAFETY, QUALITY, AND tonnes ANALYTICS FOR Increase production by up to 150 INSURANCE TRACEABILITY million tonnes NUTRIGENETICS) IOT FOR REAL-TIME Reduce the number of overweight by up Reduce food loss by up to 35 million FOR PERSONALIZED SUPPLY CHAIN (to 55 million TRANSPARENCY NUTRITION tonnes AND TRACEABILITY Sa. BLOCKCHAIN-ENABLED TRACEABILITY Reduce food loss by up to 30 million tonnes

The lower levels of investment in food systems are due in great part to the complexity of the sector. Fragmented rural markets, poor infrastructure, high regulatory burdens and other factors raise costs, while revenues are constrained by customers' limited ability and willingness to pay. In addition, much of the food systems' start-up activity is concentrated in developed countries and on improving the production landscape, indicating both the risk of unequal access to new solutions and the opportunities for scaling in developing countries and in demand-side innovations. Coordinated efforts by policymakers, investors, educators and others to nurture and accelerate food systems enterprises in all regions can overcome those obstacles.

The 'Transformative Twelve': Innovations with much potential in food systems

We identified **12 technology applications** that illustrate the potential of emerging opportunities in food systems including improving consumer nutrition, increasing supplychain efficiency and transparency and boosting farmer productivity and profitability. While many are in the early stages, the 'Transformative Twelve' technologies could deliver significant positive impacts in food systems by 2030. Figure 1 illustrates the main impacts of each of the 12 applications of technology.

Achieving this potential is not a given - it will require key enablers including policy, investment, infrastructure and availability of complementary technologies. The broader impacts of these technologies, including the potential for unintended consequences, must also be considered.

Reduce GhG emissions by up to 30

megatonnes of CO₂ eq.

Enabling continuous innovation

The activity taking place around the 'Transformative Twelve' technologies signals both growing momentum and rapid evolution in this area. Capitalizing upon and further developing the value of these and other technologies will require continuous innovation. By establishing "innovation ecosystems" designed to incentivize and accelerate technology innovation, communities can help develop a robust and competitive pipeline of solutions to future food systems challenges. Key elements such as enabling policy, infrastructure, investment, business support services and access to academic and research institutions are required to develop successful innovation ecosystems.

An agenda for action

New technologies present a major opportunity to accelerate food systems transformation – one that has been underused, particularly in developing-country regions.

Every stakeholder can play a role in realizing this potential. Governments can deliver infrastructure and innovative **policy**. Companies can collaborate to open new markets through sharing data and intellectual property. Investors and donors can provide growth capital and enable entrepreneurs. Systems leaders can help bring these actors together to bridge gaps, align on common objectives and enable innovation. Continuous dialogue and collaboration is needed to understand the potential impacts of specific technologies and to harness them for positive effect in food system.

Creating effective p	production systems
 PRECISION AGRICULTURE FOR INPUT AND WATER USE OPTIMIZATION Reduce farmers' costs by up to \$100 billion Increase production by up to 300 million tonnes Reduce freshwater withdrawals by up to 180 billion cubic metres 	 Increase production by up to 50 million tonnes Reduce GhG emissions by up to 5 megatonnes of CO₂ eq.
Generate up to \$100 billion in additional farmer income INPROVEMENTS Generate up to \$100 billion in additional farmer income Increase production by up to 400 million tonnes Reduce the number of micronutrient deficient by up to \$100 million	 OFF-GRID RENEWABLE ENERGY GENERATION AND STORAGE FOR ACCESS TO ELECTRICITY Generate up to \$100 billion in additional farmer income Increase production by up to 530 million tonnes Reduce freshwater withdrawals by up to 250 billion cubic metres
Generate up to \$100 billion in additional farmer income Increase production by up to 250 million tonnes Reduce ChC emissions by up to 20	

The need for global food systems transformation



Global food systems today are unsustainable for both people and the planet. They leave billions of people inadequately nourished, operate at a high environmental cost, waste large amounts of what is produced and leave many of their producers at or below the poverty level.

As such, stakeholders from all sectors and regions have recognized the need for a fundamental transformation of food systems – a transformation that will address the significant challenges across food systems and advance all of the Sustainable Development Goals (SDGs) as illustrated in figure 2.

Such a transformation would create not only social value, but economic value as well. New business opportunities generated in the course of addressing Sustainable Development Goals in the food and agriculture sector could reach \$2.3 trillion annually by 2030, according to the Business and Sustainable Development Commission.²⁰

A vision for transformation

To feed almost 10 billion people by 2050²¹, while meeting the Sustainable Development Goals (SDGs), food systems will need to be:

- Inclusive ensuring economic and social inclusion for all food systems actors, including smallholder farms, women and youth
- Sustainable minimizing negative environmental impacts, conserving scarce natural resources, saving biodiversity loss and strengthening resiliency against future shocks
- Efficient producing adequate quantities of nutritious and healthy foods for global needs while minimizing loss and waste
- Nutritious and healthy providing and promoting the consumption of diverse nutritious and safe foods for a healthy diet

Achieving this vision requires considering the environmental, economic, and health-related dimensions of food systems. It requires continued investments²² in crop improvement technologies, management practices, policy and governance, business model innovation and other strategies that have been proven over the last decade. And it requires substantial innovation and departures from the status quo.

Food systems are ripe for technology disruption

Global food systems today are riddled with inefficiency and ineffectiveness. Consider a few examples:

- Approximately 500 million smallholder farmers produce 80% of the food consumed in the developing world²³. However, farming as an occupation is on the decline. Developing viable and attractive jobs for growing numbers of young people will be crucial to both economic and political stability.
- Food systems are currently responsible for 20–30%²⁴ of global greenhouse gas emissions, 70% of freshwater withdrawals and 70% of biodiversity loss. Twice as much water will be required for food production in 2050 but nearly one-third of agricultural production today takes place in water-stressed regions. Dramatically reducing the environmental footprint of food production is essential for sustainably meeting the needs of a growing population.
- Nearly one-third of global food production 1.3 billion tonnes of food - is lost along the supply chain or wasted by consumers and retailers. Reducing this waste could cut costs, improve incomes and alleviate negative impacts on the environment.
- Nearly 800 million people are chronically undernourished and 2 billion are micronutrient deficient. Approximately 155 million children under the age of five suffer from stunted growth²⁵, while 2 billion people are overweight or obese. Improving access to affordable nutritious food is essential for reducing poor nutrition and the associated health costs.²⁶

There are significant barriers to addressing these challenges. Constraints in changing consumer behavior, together with the limited innovation in food product development and distribution and a lack of proper

incentives and access, limit our ability to shift consumer demand towards more nutritious and sustainable diets. Inadequate infrastructure, information, and financial inclusion make it difficult for farmers to gain access to cost-effective products, services, and information that could boost their productivity and profitability. The lack of transparency along supply chains has resulted in a loss of consumer trust. The high cost of developing crop technologies has reduced crop diversity, generating both dietary and environmental consequences. On a systemic level, the lack of a holistic approach across relevant sectors (including agriculture, health, and environment) prevents both policymakers and investors from making the right decisions to improve food systems.

Although these barriers are considerable, Fourth Industrial Revolution (4IR) technologies are making it easier to dismantle some of them. Taken together, these innovative technologies lower cost to scale, accelerate innovation, increase transparency in food systems, enable consumers to make informed choices, and allow policy makers to engage in evidence-based policy making.

Fourth Industrial Revolution technologies

Technologies are transforming the world around us. Improvements in the performance and cost of computing power, storage and bandwidth have led to the growth of digital technologies. Together, with advances in science and technologies that are altering the physical world, Fourth Industrial Revolution technologies are driving significant innovations. A wide array of industries - telecommunications media, transportation, life sciences and more - are experiencing the disruptive effects of emerging technologies.

Figure 3 illustrates the underlying technologies that are driving these rapid innovations.

Reforming the physical



Figure 3: Combinations of 4IR technologies can enable innovation to solve challenges faced in food systems

Advances in science

Digital building blocks

These technologies are also transforming how innovations are being conceptualized, designed and commercialized and, more generally, how businesses operate. For example, companies such as Kickstarter, Innocentive, Crowd Spring, Amazon, Google, and Salesforce have created online platforms that reduce the barriers to entry and transaction costs for innovators developing and commercializing new products of their own.

Opportunities for disruption in food systems

In 2017, the World Economic Forum developed a set of scenarios for the future of global food systems, outlining four distinct possible futures shaped by changes in consumer demand and market connectivity.²⁷ This work identified technological innovations as one of the elements that will help to shape global food systems.

The potential impacts of such disruptive technologies are wide ranging. Fourth Industrial Revolution technologies have the potential to help revolutionize food systems, dramatically changing the shape of demand, improving value-chain linkages and creating more effective production systems. At the same time, however, they are likely to introduce new challenges. They raise concerns pertaining to health and safety, the environment, privacy and ethics. They can create unintended consequences, which must be considered and explored in advance. In addition, their positive effects may be unevenly distributed, potentially deepening the divide between rich and poor. Harnessing the positive impacts of technology innovation and avoiding potential downfalls will require deliberate and coordinated efforts by investors, innovators and policy-makers.

While food systems have been slow to benefit from innovative technologies²⁸, especially in developing countries, a recent acceleration of innovation efforts make the future adoption of technology feasible. This report provides a glimpse of the novel technology applications companies are developing to address food systems challenges. These innovations have attracted more than \$14 billion in investments in 1,000 start-ups since 2010, mostly in developed countries. To compare, healthcare has attracted \$145 billion in investments in 18,000 start-ups over the same period of time.

This report aims to identify emerging technologies with the potential for achieving global aspirations for food systems and to start a discussion about enabling their use for constructive outcomes, while underlining the challenges and unintended consequences they may bring. The report focuses on technological innovation in food systems – recognizing that it is also essential to continue investments in low-tech interventions, create new and bold policies, move towards full-cost accounting, improve resource efficiency, influence consumer behaviours, build trust and transparency, align towards common objectives and collaborate across independent working groups. These additional interventions may also be enabled by the underlying Fourth Industrial Revolution technologies.

The power of technologies in transforming food systems

A vision for global food systems in 2030 that will meet will both human and planetary needs will be:



Inclusive – Smallholder farmers, including women and young people, are fully integrated into food systems with access to financing, insurance, transport, education, mechanization leasing and storage. Businesses, governments, international organizations and other food systems stakeholders effectively provide farmers with the infrastructure, policies, regulations and services they need to thrive.



Sustainable – With the knowledge, desire and means to make eco-friendly decisions, consumers focus on purchasing food with the minimum environmental impact. Sustainably grown foods are universally affordable. Retailers are incentivized to stock eco-friendly foods. Companies and farmers share more information than ever about their sustainable practices, and their reputations benefit. Conscious of their land's value, farmers deploy practices that reduce environmental damage, while countries meticulously monitor their food systems environmental impact, land rights and plan for land use.

Efficient – Food is produced in the right variety and in the required amounts to nutritiously feed the world. Little is lost or goes to waste: any food that is not consumed is delivered to those in need, reused to create other products or recycled into other uses, such as compost. Farmers have access to inputs and information tailored to their specific agro-environmental conditions. Government policies positively influence the decision-making of all actors towards common objectives. Land and other resources are used to their full potential. Price volatility is no longer an issue.

Nutritious and healthy – The triple burden of malnutrition – undernourishment, micronutrient deficiencies and over-nutrition – is reduced as everyone has access to nutritious food and follows a healthy diet. Enjoying better nutrition, adults are living longer, healthier lives and children are growing up to reach their full potential. Moreover, food is safe. People have better visibility of the sources and ingredients of the food they buy. Such a future will not be possible without policy and regulation reform, accounting for externalities, new business model innovation, infrastructure development, massive consumer behaviour changes and technology innovation.

Point technology solutions focused on a specific aspect of food systems might result in imbalances in other areas of food systems. For example, technologies that improve productivity could result in increased post-harvest losses. As such, there is a need for technology innovations that have an impact across the four aspirations mentioned above by changing the shape of demand, promoting value-chain linkages, and creating effective production systems both simultaneously and in a mutually reinforcing manner.

Changing the shape of demand

Several emerging technologies have the potential to shape consumer diets and consumption behaviours in ways that could significantly impact food systems.

Smart appliances and indoor or urban farming can enable consumers to eat healthy and affordable home-cooked meals with the convenience of processed ready-prepared foods. Embedded microscopic electronic devices such as radiofrequency identification tags and genetic markers, as well as hyperspectral imaging, could be the barcodes of tomorrow. Used in combination with mobile phones, they could put information regarding the authenticity, freshness, ripeness, shelf life and nutritional content of food at people's fingertips. Advanced analytics, along with nutrigenetics, could allow people to get nutritional advice tailored to their ability to digest certain foods, dietary and health needs, and taste preferences. Connectivity technologies such as **social** networks, peer-to-peer networks and online e-commerce could provide platforms to significantly influence consumption patterns and increase access to nutritious foods. Aware of the environmental and nutritional implications of the production and consumption of certain foods, consumers may demand that their food meet minimum sustainability and health requirements, information which can be made available to them by **blockchain**. Consumers may switch their diets to plant-based or cell-grown alternatives or demand that the animals they eat be fed insect-based proteins.

Big data and analytics can inform policy decisions and facilitate total-cost accounting that can significantly alter consumer consumption. Additionally, **mobile payments** enabled by **blockchain** could efficiently deliver targeted health and nutrition subsidies, and **social networks** can enable public health campaigns.

Promoting value-chain linkages

Value-chains also stand to benefit – improved collaboration, simplified efficient supply chains and transparency could dramatically improve food systems outcomes.

Farmers could use **mobile services** to obtain valuable pricing information and gain access to markets on both the supply and distribution sides. Combined with **big data and analytics** and **blockchain**, improvements could be seen in financial inclusion for farmers by reducing adjudication costs and lowering cost to serve.

The Internet of Things (IoT), in combination with blockchain, could enable real-time product tracking to improve food safety and shelf life, dramatically reduce food loss, reduce adulteration and shed light on supply and demand imbalances. Mobile applications have the potential to connect consumers with an overabundance of food to those in need while companies could use advances in science to reuse food to nourish soil. Online marketplaces could link consumers directly to farmers, dramatically simplifying supply chains. Additionally, governments can leverage big data and advanced analytics to better understand supply and demand imbalances, forecast the impact of policies on neighbouring countries, and better understand the environmental burden of value-chains.

Creating effective production systems

Sustainably producing the right quantity and quality of food to meet the nutrition demands of the world can be enabled by technologies.

Advanced **precision agriculture** technologies that deploy **machine vision**, **big data analytics** and **advanced robotics** could allow farmers to apply the optimal amount of inputs for each crop and assist with the management of livestock and aquaculture, thereby boosting yields and reducing water use and greenhouse gas emissions.

Gene-editing technologies such as CRISPR-Cas could provide a way to achieve multi-trait improvements, producing a step change in productivity while improving the drought resistance and nutritional content of food. Biological-based crop additives and micronutrients could help reduce and possibly replace chemicals while improving soil quality. And renewable energy and energy storage could significantly reduce post-harvest losses and water usage though the electrification of cold-storage and irrigation pumps and allow farmers to improve price realization by being able to store foods.

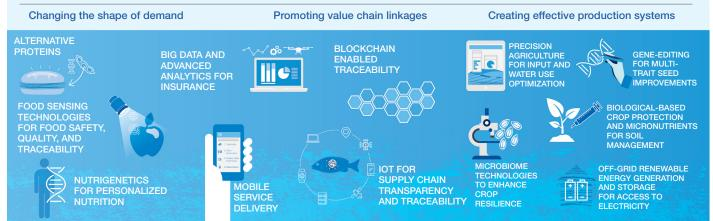
Interventions beyond technology

These examples illustrate the impact that innovative technologies could have on food systems. However, transforming food systems requires interventions that go beyond technology innovation. For example, creating new and bold policies that address the true costs of food systems, establishing the infrastructure and investment that allows technology innovations to thrive, influencing consumer behaviours, building trust and transparency, aligning towards common objectives and collaborating across siloes are all required to create the future we want.

The following chapter highlights 12 technologies that hold significant promise for transforming food systems during the next decade and the actions needed to bring them to scale. This selection of technologies illustrates the potential of emerging technologies in food systems.

Exploring the power of the 'Transformative Twelve'

Figure 4: Combinations of 4IR technologies can enable innovation to solve challenges faced in food systems



At scale, technology holds extraordinary potential for solving today's food challenges. At the same time, however, scaling poses challenges and risks that need to be addressed if the technologies are to achieve their full impact. Twelve promising technologies that could significantly impact food systems over the next decade are identified as part of this work and are presented in this section.

These 12 technologies have the potential to:

- Materially impact food systems outcomes across various countries/regions, promoting inclusivity, efficiency, sustainability and nutrition and health
- Deliver impact to stakeholders across food systems, including input manufacturers, farmers, consumers, distributors, processors and the enabling environment (e.g. policy, financing, physical infrastructure and delivery mechanisms)
- Be developed and scaled in both developing and developed countries

These technologies were identified by means of an analytical process that included:

- Systematic scanning and mapping of the landscape to identify the technologies with the greatest potential to disrupt food systems. By combing querying databases, such as PitchBook, as well as industry journals and investment reports, the research team uncovered more than 1,000 unique enterprises working with these technologies in developed and developing countries. These companies have collectively attracted more than \$14 billion in investment over the past five years
- Identification of technology applications. The research team identified 140 individual applications of technology

across food systems

 Reviewing historic investment data, conducting expert interviews, facilitating various workshops and fielding a survey. These sources helped identify the technology applications that have attracted substantial investment. Some applications are already seeing significant interest from stakeholders across food systems

This is not a definitive, static or comprehensive list, and efforts to scale both supply- and demand-focused solutions are necessary. However, this list is representative of new and exciting market activity. It is evident that many of the technologies are production-focused, which underlines a gap in demand-focused technologies, especially in developing countries. Activity and investment in demand-side innovation should be encouraged to change consumption patterns in both the developed and developing world.

In the following section, we provide a brief overview of the 12 technologies, their estimated impact and what would it take to scale them.

The 'Transformative Twelve' explained

How do these technologies work? What challenges can they solve? How much impact can they have on food systems? What needs to happen for them to scale? What are the potential risks and trade-offs and how can they be addressed or anticipated?

Also important to note, sizing the potential impact of individual technologies is a directional exercise – it is meant to illustrate the possibilities these technologies could hold in transforming food systems. As such, realizing this impact would require significant changes to the status quo and substantive action from all stakeholders. Some of these changes and actions are outlined in the following section. For all details on the impact sizing methodology, please refer to the appendix.

Changing the shape of demand

Alternative proteins

Protein delivery is an important component of a healthy diet. As population growth heads towards 9 billion, we also see a shift in individual diets resulting from affluence and urbanization, resulting in growth in the global demand for animal protein.

While growth in protein consumption for the malnourished can have positive health outcomes, the increased demand presents pressing environmental challenges: livestock today account for 15% of greenhouse gas emissions,²⁹ consume 10% of the world's fresh water and use more than one-quarter of the planet's ice-free surface.

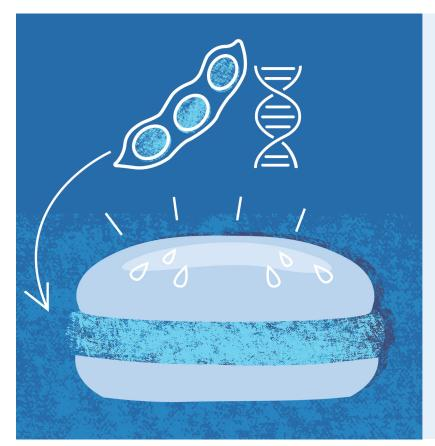
In the future, the delivery of safe, affordable and sustainable protein will be critical. Alternative proteins are derived from sources with a smaller environmental footprint such as insects, plants, aquacultures and cell cultures, and offer promising alternatives to traditional proteins used in human, animal, fish and pet consumption.

Estimates suggest that if 10-15% of the global animal protein consumption were replaced with these alternative proteins by 2030, we could see CO_2 -equivalent emissions reduced by 550-950 megatonnes and water use reduced

by 225–400 billion cubic metres. Moreover, 250–400 million hectares of land would be spared.

To achieve this level of impact, consumer acceptance will be vital in certain food applications. Alternative proteins will need to become commercially available at prices equal to or lower than other proteins and with equal or better nutritional content, taste and texture. Consumer behaviour change will also be a factor; national media campaigns and outreach (e.g. meatless Mondays) could be useful in this regard. Regulations and incentives will be integral to ensure that feed and food are safe for consumption and to promote alternative protein adoption (e.g. regulations could include the full cost of animal protein in product pricing). Finally, alternative proteins should seek to complement more sustainable methods of livestock cultivation (e.g. alternative feeds, sustainable intensification, and new breeds).

Alternative proteins are still in an early stage of adoption and understanding and may come with ancillary implications that require a systems perspective: if they prove popular, they could negatively affect the livelihood of livestock farmers and the economies of countries dependent on livestock highlighting the need to account for trade-offs and externalities associated with this demand shift. Finally, the health implications of the novel processes and ingredients used in some of these products are not yet well understood.



Protix has invented a string of technologies to produce insect-based proteins on an industrial scale. Insect-based proteins are a promising new category of ingredients that can be used in a broad range of applications such as fish feed, livestock feed and food. Insectbased proteins can be produced with a very low carbon footprint and can be produced anywhere in the world due to the innovative and highly controlled production systems using big data, robotics and artificial intelligence.


Impossible Foods has invented a burger that is made entirely of plant-based ingredients but tastes and smells like meat. Technicians insert genes that code for the soy leghaemoglobin protein, which resembles animal protein, into a species of yeast. Feeding the modified yeast sugar and minerals prompts it to replicate and manufacture heme with a fraction of the footprint of field-grown soy. Impossible Foods' fake burger uses a twentieth of the land needed for livestock/cattle, a quarter of the water, and produces only an eighth of the greenhouse gases.

Food sensing technologies for food safety, quality, and traceability

Sensors, such as near-infrared spectrometers and hyperspectral imaging, are increasingly being used to conduct non-destructive analysis of food. This emerging application of technology combines spectroscopy with computer vision. Images are analysed via the cloud using machine learning and imaging-processing algorithms to interpret the data, resulting in actionable information such as quality, safety and authenticity of food. The information generated from scanning technologies can determine the freshness of food and could replace the need for sell-by and use-by dates. The perishability of individual items could be determined, dramatically reducing domestic food waste. If sensing technologies could reach 30-50% of the consumers in developed markets, domestic food waste could decline by 10–20 million tonnes.

Additionally, with incidents of food fraud rising (e.g. 2013's horsemeat scandal in Europe, melamine contamination in milk powders, inter-species fish substitution), these technologies provide an accurate picture of a food item's composition that can determine authenticity. Finally, some believe that the technologies will also be able to identify pathogens, such as listeria, thereby improving food safety and preventing expensive product recalls. These imaging capabilities are not currently available on smartphones. But significant developments in miniaturization of these sensors, and imaging and mobile computing advances, may one day provide consumers with the visibility into the supply chain to understand what it is they are buying, when it will go bad and whether it is contaminated, in real time. In order to scale sensing technologies, applications will need to first be integrated into industrial and retail environments to drive the mass production of sensors, thereby reducing costs for consumer applications in the longer term. Second, anti-food waste regulations (such as those put into effect in France and Italy in 2016), anti-fraud policies and food safety legislation could provide a rationale for businesses and consumers to adopt this technology. Education and public awareness campaigns could also help in this regard (e.g. improving consumer acceptance with regards to the appearance of food). Large-scale adoption could lead to the emergence of innovative retail models, such as charging for food by nutritional content instead of by weight or quantity.

There are risks associated with the large-scale adoption of sensing technologies, particularly when they are used to screen for pathogens. Thorough testing and validation will be critical for certifying the ability of these technologies to detect the presence of these disease-bearing microorganisms.



ImpactVision aims to build more transparent and secure global food systems using hyperspectral technology. It has developed a software platform that provides real-time insights into the quality and characteristics of different foods non-invasively, using image recognition and predictive learning. The startup uses third-party hyperspectral sensors to image foods and develops classification software and algorithms to determine characteristics such as the tenderness of meat, the freshness of fish or the presence of foreign objects. This enables the optimization of a product's end use and dynamic pricing. Another application it is developing is for determining avocado ripeness, allowing the fruit to be ripened in select bands and sent to food-service companies much closer to the "ready-to-eat" specification desired. All of these parameters are measured noninvasively and in real time.

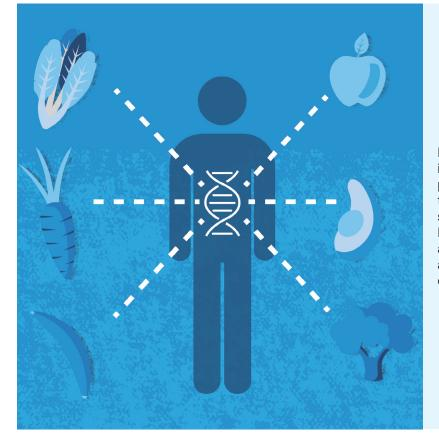
Nutrigenetics for personalized nutrition

Nutrigenetics technology identifies how genetic variations affect people's responses to nutrients. Quick and costeffective DNA analysis is possible because of advances in the understanding of the human genome as well as enhancements in computing and data analytics. The ultimate objective is personalized nutrition – the ability to optimize a person's nutritional intake based on their genetic make-up. Using this technology, nutritionists and doctors will be able to individualize health and diet recommendations, potentially improving the health of consumers.

By 2030, nutrigenetics is likely to affect the dietary choices of consumers in higher-income countries, resulting in those consumers living longer and healthier lives. Additionally, the technology could have a material impact on the overweight population. If it was adopted by 10-15% of the overweight population in higher- and upper middle-income countries, it could reduce the number of overweight people by 25–55 million.

For nutrigenetics to be scaled up, considerable numbers of nutritionists and doctors, and insurers will have to advocate for it. Some consumers may adopt the technology on their own because they are interested in knowing more about their ability to process nutrients. Most consumers, however, will do so only if their healthcare professionals encourage them and if their healthcare insurance plans cover the cost. Additionally, additional uptake could be driven by reduced life-insurance premiums if consumers follow personalized nutrition programmes. Providing dietary information only provides one part of the solution, however. Expansion also depends on consumers being adequately educated on healthy dietary practices and in food selection and preparation.

Nutrigenetics is still in the early phases of development. The impact of certain genes on absorbing, transporting, storing or metabolizing nutrients is not yet sufficiently understood.



Habit, a personalized nutrition start-up based in San Francisco, provides consumers with personalized food recommendations tailored to their unique DNA. Consumers collect biosamples and send them to a processing facility. Habit uses the data to provide biology reports and a personalized eating plan via a mobile application. The company also provides oneon-one nutrition coaching.

	WHAT IF	THE IMPACT COUL	D BE	WHICH IS THE EQUIVALENT OF	DRIVEN BY		
	Consumers chose to replace 10-15% of meat (40-60 million tonnes	Reduced GhG emissions Megatonnes of CO ₂ Eq	550-950	5-8% of total agricultural GhG emissions ³¹	Reduced emissions from the production of livestock and feed		
	of meat) with alternative proteins by 2030	Reduced water use Billion cubic metres	225-400	7-12% of total fresh water withdrawn for agriculture ³²	Reduced water from the production of livestock and feed		
		Freed land Million hectares	250-400	5-10% of total land use for agriculture ³⁰	Reduced number of livestock driving increased availability of land		
FOOD SENSING TECHNOLOGIES FOR FOOD SAFETY, QUALITY, AND TRACEABILITY	30-50% of the consumers in developed countries used food scanning to determine expiration dates by 2030	Reduced food waste Millions of tonnes	10-20	5-7% of total food wasted ³³	Reduced domestic food waste from individualized and real-time expiration dates		
NUTRIGENETICS FOR PERSONALIZED NUTRITION	10-15% of the overweight population (250-370 million people) followed personalized nutrition plans by 2030	Reduced overweight population Millions of people	25-55	1-2% of the total global overweight population ³⁴	Reduced number of overweight from tailored and individualized nutrition and diets		

Promoting value-chain linkages

Mobile service delivery

The expansion of digital infrastructure and mobile technologies is vital for reaching agricultural development goals. Digital tools and services delivered on mobile phones include:

- Access to improved financial services mobile payments and financing
- Provisioning of agricultural information farm-level information and helplines
- Improved visibility into supply-chain efficiency traceability and tracking, supplier and distribution management
- Enhanced access to markets trading, tendering and bartering platforms

For example, mobile technologies allow farmers to make and receive payments, access loans, obtain tailored information on seed and input selection and availability, better receive weather forecasts, gain optimum farming practices through information and hotlines and improve negotiation leverage at the time of sale. Mobile payments can also enable governments to provide targeted subsidies to farmers.

If approximately 275-350 million farms gain access to mobile-based services by 2030, 250–500 million more tonnes of food could be produced and 20–65 million fewer tonnes of food lost. The total additional income would be \$100-200 billion, an increase of 3–6% of the total production value. The environmental impacts would also be

considerable: 50-100 fewer megatonnes of $\rm CO_2$ -equivalent and 40–100 billion cubic metres less water use.

Achieving results of this magnitude requires basic agricultural infrastructure, farmer education and trainning and low-cost solution. Access to inputs, mobile phones, broadband connectivity, post-harvest storage and transport infrastructure is necessary to ensure that farmers can make use of the insights and information available. Farmers also need training and ongoing support to maximize their ability to use the services as well as increase retention rates. To expand quickly, services would need to be affordable or free.

If mobile delivery is not scaled comprehensively, illiterate farmers – that is, those in greatest need – could be excluded. Areas lacking basic agricultural infrastructure and data availability could be left out as well – an area in which governments could help.



Reuters Market Light's (RML) decision-support technology uses a mobile app to provide farmers with personalized agricultural data analytics for the entire growing cycle, from pre-sowing to postharvest. RML's solution provides information on more than 450 crop varieties and more than 1.300 markets. Farmers can receive support in their local language from call centers and remote intervention by SMS, voice and mobile applications. Farmers using this mobile service have seen income improvements estimated at between 8 and 25%.

Big data and advanced analytics for insurance

Data-collection technologies, computing power and algorithms are lowering the costs of collecting and processing data. Harnessing the power of big data and analytics, financial institutions can lower transaction costs (through reduced need for field inspections) and mitigate agriculture-specific risks. For both index and conventional insurance applications, big data derived from current and new sources (e.g. crowdsourcing, cellphone apps, satellite and radar-based imaging and drone-based imaging) can be used to improve modelling and reduce the risks of providing insurance products to farmers. Studies show that, in addition to providing a safety net, farmers' adoption of insurance products has a positive impact on investments, efficiency, nutrition and income.

By 2030, insurance solutions could be provided to approximately 200–300 million farmers worldwide. This could generate 40–150 million tonnes of additional food and \$15–70 billion in additional farming income. Indirectly, farmers would benefit from improved nutrition and health. In fact, studies show that households facing severe environmental conditions will not refrain from having proper meals when income is guaranteed by some form of insurance.³⁵

Low-cost methods for aggregating and collecting data will be essential for scaling insurance solutions quickly. Improved access to information and education will be important factors in enabling farmers to make better decisions about what products are available to them and how payments work. However, access to insurance on its own is not enough. Farmers will also need access to inputs,

infrastructure and services to take full advantage of these products. One potential benefit is the increased willingness of farmers to take risks, whether that means increasing farm investments, trying new inputs or implementing innovative farming practices.

Scaling insurance products, however, has associated risks. Index insurance relies on accurate agronomic models to determine the payouts to farmers; if the data they are based on is inaccurate, insurers' costs can soar. In addition, if farmers use inputs without the proper training, it may potentially lead to negative impacts. Typical insurance programmes are aimed at specific crops, livestock or fisheries that can act to influence farmers in producing those insured items, reducing the incentive to diversify. Finally, insurance may discourage investments in vital on-farm infrastructure. For example, insurance products aimed at rain-fed regions may reduce the investments in irrigation infrastructure.



Launched in 2014, Mobbisurance offers crop insurance and market access to smallholder farmers. The South African start-up gives farmers the ability to sign up through their mobile phones. Mobbisurance then monitors their crops and the weather using satellites owned by NASA and the European Space Agency, to which it has access via a partnership with the South African National Space Agency.

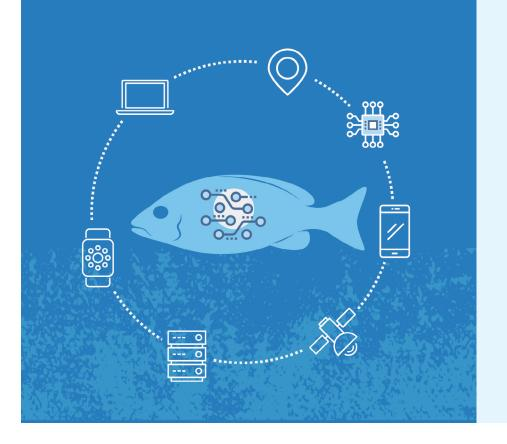
Internet of Things for real-time supply-chain transparency and traceability

Transparent and traceable supply chains are critical for advancing the world's food systems. The Internet of Things, which relies on sensors and actuators connected by networks to computing systems, makes it possible to track the trajectory of products through supply chains and control the transportation and storage environments (e.g. temperature, humidity, gas) in real time. Thus, companies can optimize the environmental conditions of food transportation. The data generated could also provide an opportunity to better match supply and demand while ensuring that sourcing is ethical and sustainable. At the same time, the Internet of Things can provide consumers with nutritional and environmental information about the food they purchase. From farm to fork, details about a product's provenance, environmental impact and more will become available, not only at the generic level but also for specific items.36

If the internet of things was implemented in 50-75% of developed countries' supply chains by 2030, 10–50 million fewer tonnes of food will be lost in distribution.

To unlock this potential, all members of the supply chain need to be persuaded to help improve transparency and traceability. Ensuring such traceability starts at the farm will require sensors that are affordable for farmers. To get corporations to participate, it will be important to define the type and amount of information to be shared. Additionally, consumers can use social media to launch major transparency and traceability campaigns, which will likely influence other parts of the supply chain in adopting these technologies.

Transparency and traceability also have risks. In a world where consumers demand transparency, companies that fail to make this a priority could see their reputations damaged. Over-reliance on automated, data-driven systems could also lead to large losses in the case of a technological glitch.



Verigo offers food-monitoring hardware devices, a cloud-based platform and a mobile app to customers across the value-chain. The system provides actionable information that is needed to minimize losses in the supply chain and maximize the final quality of products. A range of sensors are available that can track temperature, humidity, product life and more. The information is sent to the cloud and can be seen in real time from any location, allowing customers to track their products in the value-chain.

Blockchain enabled traceability

Blockchain, a type of distributed ledger technology, can serve a multitude of roles in food systems such as reducing transaction costs and the time needed to process payments, and tracking land tenure.³⁷ Most pertinent for this discussion, blockchain can be used to monitor information about food moving through the supply chain. This is important because the technology makes it impossible for the information to be censored or tampered with by supply-chain participants. As a result, farmers, manufacturers and retailers can justify premiums for certain products and consumers can be more confident about the source and quality of their food.

It is difficult to estimate the impact of blockchain on food systems. However, for the supply chains it reaches, it is likely to reduce food fraud, stop illegal production such as production on deforested lands, reduce food-borne illness through quicker response times, and reduce recalls and losses by tracking individual items as opposed to batches. In a similar way to food-sensing technologies, blockchain could affect domestic food waste by providing consumers with individualized perishability dates. If blockchain were to monitor the information in half of the world's supply chains, efficiency gain could lead to a reduction in food loss by 10-30 million tonnes.

To achieve blockchain's potential, more computing power needs to be unleashed. One main concern about blockchain is its ability to scale while remaining secure. In fact, all nodes (computers) in the blockchain network must process transactions one at a time – the more transactions in a blockchain, the more computing is required at every single node. Therefore, as blockchains grow, fewer and fewer nodes have the computing power required to process the volumes of transactions, driving centralization of computing and potentially compromising the network's trust. Additionally, adopting blockchain solutions requires investment in basic infrastructure such as reliable electricity and high bandwidth communications. Otherwise, a power outage could cause them to stall in the middle of the verification process.

Although standard blockchain protocols for the agriculture industry may be premature, it is important to keep an eye on them. Knowing what these standards will look like may prevent different organizations from developing incompatible systems. Additionally, given the tremendous computing power required to run blockchain systems, there may be negative environmental effects of its use.³⁸



Since October 2016, IBM and Walmart have worked together on a pilot study to demonstrate the benefits of tracing food products on blockchain. It was demonstrated that tracking information using blockchain could be done in 2.2 seconds - a process that would take almost seven days using previous methods. This process will help reduce response times when contaminated foods are discovered as well as make it possible to perform selective recalls.

Figure 6: Summary of impacts by 2030: Promoting value-chain linkages

	WHAT IF	THE IMPACT COUL	_D BE	WHICH IS THE EQUIVALENT OF	DRIVEN BY
MOBILE SERVICE DELIVERY	70-90% of farms in developing countries (275-350	Increased income Billions of dollars	100-200	3-6% of the total agricultural production value ³⁹	Access to financial payments, agricultural information, increased price from enhanced market access
Qm 2 min Qm 3 min Qm 3 min Qm 3 min	million) used mobile applications by 2030	Increased yields 250-500 Millions of tonnes		3-6% of the total agricultural production ⁴⁰	Access to information to improve farming practices, resource management, and choice of inputs and seeds
		Reduced food loss Millions of tonnes	20-65	2-5% of total food losses ⁴¹	Better farmer-trader coordination and access to information (e.g. farmer helplines)
		Reduced GhG emissions Megatonnes CO_2 eq.	50-100	0-1% of total agricultural GhG emissions ⁴²	Increased access to agricultural information for better decision
		Reduced water use Billions of cubic metres	40-100	1-3% of total fresh water withdrawn for agriculture ⁴³	making
BIG DATA AND ADVANCED ANALYTICS FOR INSURANCE	50-75% of all farm holdings without insurance opted	Increased income Billions of dollars	15-70	0-2% of the total agricultural production value ³⁹	Increased willingness to take risk, experiment with new methods and technologies and
	into insurance (200-300 million holdings) by 2030	Increased yields Millions of tonnes	40-150	1-2% of the total agricultural production ⁴⁰ _	diversify crops
IOT FOR REAL-TIME SUPPLY CHAIN TRANSPARENCY AND TRACEABILITY	50-75% of supply chains in developed countries were controlled by IoT	Reduced food loss Millions of tonnes	10-50	1-4% of total food losses ⁴¹	Improved ability to manage environmental conditions of transportation in real-time (e.g. temperature, humidity, gas) and better shelf-life management
BLOCKCHAIN ENABLED TRACEABILITY	Half of the world's supply chains were tracked by blockchain	Reduced food loss Millions of tonnes	10-30	1-2% of total food losses ⁴¹	Improved value-chain efficiency driven by improved collaboration and data visibility

Creating effective production systems


Precision agriculture for input and water use optimization

Farmers are constantly forced to make crucial decisions based on countless variables. All too often, they don't make the best decisions, and this leads to suboptimal results. Precision agriculture offers a way to address this challenge. Deploying information technology, automation, robotics and decision-support technologies, precision agriculture takes the guesswork out of input use, irrigation, livestock management and fishery operations, making farming more efficient, profitable and sustainable.

By 2030, precision agriculture could benefit 80–150 million farmers, mostly on large and midsize farms (see "Mobile service delivery" for more on small farm decision support). The production and environmental results would be substantial: 100-300 million tonnes more crops produced and 5-20 less megatonnes of CO_2 -equivalent emitted. Farmers could see costs drop by \$40–100 billion. At the same time, water use could decrease by 50-180 billion cubic metres.⁴⁴

These results depend on farmers having access to precise remote sensing data (e.g. satellite or drone imagery) as well as machine vision and advanced robotics technologies. At the same time, regulations that protect data privacy need to be in place. For this technology to benefit small farmers, companies and governments will have to deploy versions of precision agriculture which are appropriate for their conditions – sharing economy models could provide a viable solution to reducing the costs of accessing this technology.

Although precision agriculture offers considerable benefits, it has some attendant risks. Automating decision-making could lead to farms not requiring human labour. Moreover, data ownership could provide unfair advantages in a market that is extremely fragmented.



Farmers Edge is one of a growing number of big data players in the agriculture sector, offering farmers precision agriculture tools to help them make daily farm management decisions, such as when to apply inputs. They use data sources that include weather stations, satellite imaging and tractor GPS to provide manageable field-level insights to farmers in real time.

Gene editing for multi-trait seed improvements

Historically, there have been three ways to improve seeds: open pollination, hybridity and genetic modification. There is now a fourth: genome editing (or gene editing). Modern biotechnologies involving the modification of genetic materials are controversial, however.

Like open pollinated and hybrid breeding, gene editing manipulates genes, though more efficiently and precisely. It typically exploits the vast diversity of genes that exist within a plant species. In this sense, it differs from gene modification that can introduce traits from other species. This results in crops that are less vulnerable to drought, pests and disease, and food that is more nutritious, with substantially lowered costs and development time.

Gene editing offers the opportunity for substantial improvements in yield, environmental and nutritional outcomes. If gene-edited seeds were adopted by 60-100 million farms by 2030, there could be 100–400 million tonnes more crops produced and 5–20 million fewer tonnes of production lost annually. Farmers' incomes would grow by \$40–100 billion and nutrition would improve for 20–100 million people that are micronutrient deficient.

To realize this potential, there are still scientific hurdles to achieve the anticipated multi-trait modifications at low costs and development time. An effective regulatory and registration process for new seeds is also needed. To have broad product development across many crops and meeting the needs of smallholder farmers as well as commercial farmers, decentralized ownership of the enabling technologies is needed. Innovative governance models and technology transfer mechanisms should be explored. And, equally important, farmers would need to have both access to the genetically edited seeds and proper training on how to use them.

That said, gene editing has its attendant risks. First, given the transaction costs of serving small-scale farms, seed innovation is likely to be geared first towards developed countries and small farms run the risk of being left out. Second, the concentration of intellectual property in relatively few hands could create economic oligopolies or monopolies that would limit the technology's use to only a few types of seeds. This could result in less biodiversity. Third, if used irresponsibly, gene editing could present risks to human health and environmental biodiversity. Greater research and public dialogue is crucial for managing all of these risks and ensuring fair distribution and accessibility for smallholders to such innovations.



CRISPR-Cas is a molecular defence mechanism found in bacteria. Scientists have found a way to use this mechanism to direct enzymes to cut DNA.

This gene-editing technology has enabled companies such as Caribou Biosciences to develop crops that are resistant to drought and disease and food that is healthier and more nutritious.

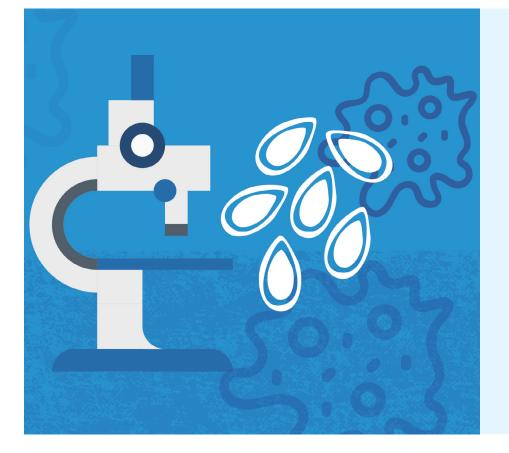
Microbiome technologies to enhance crop resilience

The human microbiome has opened new frontiers in human medicine. Likewise, the plant microbiome – the environment of microorganisms in and around the roots, in the soil, on the leaves and within the plant itself – has the potential to change modern agriculture. When applied directly to the surface of seeds and to plants themselves, microbiome technologies can complement or replace chemical agriculture products. The results are impressive: abundant, healthier crops that are more resistant to droughts, low nitrogen, high temperatures, salty soils and harmful insects.

Companies are now trying to identify the organisms that are most beneficial in different environments and to create products based on them. If 120–150 million farmers were to purchase seeds coated with microbes by 2030, 130–250 million more tonnes of crops could be produced and 5-20 million fewer tonnes of food lost. At the same time, reducing the use of fertilizer could result in reduced emissions of 15-30 megatonnes of CO_2 -equivalent and farmers' could see their income rise by \$60-100 billion.

To realize this potential, continued advancement will be needed in the methods for analysing agro-ecological conditions and in creating products for specific contexts. Moreover, the regulatory and registration process for agricultural inputs will require streamlining. And last-mile supply-chain operations for the production and distribution of coated seeds and live cultures will need to become more efficient. A mechanism to share intellectual property more broadly, so that more organisations are doing research and developing products, would promote the development of applications for the needs of smallholder farmers. And, again, farmers would need to have access to the seeds and proper training on how to use them.

More research is needed to better understand the effects of microbiomes on the environment as well as on nutrition and health. However, it is worth noting that microbes are already present everywhere in the environment and in the food supply.



Indigo's work focuses on beneficial microbes - the bacteria, viruses and fungi that naturally coexist with plants. Some of these microbes work with plants, helping them overcome typical stresses during the growing season. Indigo's technology screens samples to identify beneficial microbes, which it then develops into a seed coating. Indigo launched its first product, a treatment for cotton plants, last year. Since then, it has brought to the market microbial products for corn, wheat, soybeans and rice.

Biological-based crop protection and micronutrients for soil management


Biological-based crop protection and micronutrients address the environmental challenges of using chemicals and of growing plants in soils degraded by poor agricultural practices. They include: bio-pesticides (including pheromones), crop-enhancement inputs and micronutrient soil additives. Bio-pesticides actively eliminate pests such as weeds, mildew and insects, and prevent diseases. They are derived from microbials and biochemicals. Cropenhancement inputs improve a plant's ability to assimilate nutrients by evoking physiological benefits. Micronutrients are soil additives designed to increase soil fertility.

If 15–50 million farmers used biologicals and micronutrients by 2030, 10–50 million more tonnes of crops could be produced and emission could reduce by 1-5 megatonnes of CO_2 -equivalent, mostly driven by improved soil nutrients. The use of biological products could significantly improve the health of farmers and the safety of food by reducing their exposure to pesticides and herbicides.

This level of impact would require more start-up activity and greater investment in R&D. In addition, consumer preferences would need to shift to biologics. Equally important, biological crop protection applications would have to be developed to meet the specific agroenvironmental needs of the developing world. Farmers would require proper training to use these products safely. Innovative regulation and disease-response methods, such as crowdsourced surveillance systems, would be helpful for tracking pest or disease outbreaks. Combined with on-farm

data analytics (e.g. mobile-phone image recognition), they could further prevent outbreaks.

Biologicals, like other technologies, have their risks. The manipulation of bacteria and viruses could lead to health scares. Additionally, a thorough understanding of biologicals' spillover effects (e.g. their impact on bees) is essential for limiting the loss of biodiversity.



AgBiTech produces a naturally occurring nucleopolyhedrovirus (NPV) that targets Helicoverpa armigera caterpillars (aka cotton bollworm) on an industrial scale. As one of the most serious agricultural pests, the caterpillars affect a wide range of crops including soybeans, corn, cotton, tomatoes, sweetcorn and sorghum. To produce NPV, AgBiTech develops insect viruses in vivo. This involves the mass rearing of insects and infecting larvae to produce the virus. AgBiTech then uses the larvae as an ingredient in its bio-pesticide.

Off-grid renewable energy generation and storage for access to electricity

Energy is needed across food systems in the production of crops, fish, livestock and forestry products; in postharvest operations; in food storage and processing; in food transport and distribution; and in food preparation. Off-grid renewable electrification that uses solar energy provides a sustainable alternative for diesel- and gasoline/petrol-fuelled mini-grid and off-grid generation systems.

In recent years, the renewable energy technologies and battery storage systems that power off-grid systems have advanced rapidly, with quality rising and costs declining. If renewable energy and energy storage were accessible for 50–75% of farms who lack access to electricity (approximately 100-150 million farms), access to cold storage could spare 10-15 million tonnes of food lost and increase farmer incomes by \$20-100 billion. Moreover, irrigation systems could reduce water use by 150-250 cubic metres and increase food production by 300-530 million tonnes.

Several factors will be critical for realizing this level of impact. Renewable energy and battery storage technologies must continue to advance and their associated costs must continue to decline. For end-users and companies, the upfront costs of off-grid clean energy technologies are often larger than fossil fuel alternatives even when there are long term economic benefits. Pay-as-you-go mechanisms, made feasible by mobile technologies, make renewables more affordable. Since energy systems tend to be expensive, quality assured products and standards are essential. Additionally, it is important to have a good understanding of the total life cycle costs of each renewable application because there are cases where the environmental costs of producing these systems may be greater than the gains from using them on-field.

Renewable energy and storage technologies have tremendous potential, especially for developing countries in Africa and Asia. If the cost issues can be addressed, both people and the environment will benefit.



Cold storage is in short supply for small farmers in India, Because some 10 million tonnes of cold storage capacity is lacking, more than 30% of perishable produce goes to waste each year. Existing facilities are accessible only to large-scale farmers and intermediaries. They hoard when supplies of produce peak, which leads to huge price fluctuations. Meanwhile, the bottom of the pyramid, i.e. small farmers, lose out because they are forced to sell their produce at very low prices immediately after the harvest. To remedy this situation, Ecozen developed micro cold storage, a solar-powered cold storage system. After two years of use. small-scale farmers can see an increase in profits of more than 40%. This innovative product can be adapted for local conditions across the world.

Figure 7: Summary of impacts by 2030: Creating effective production systems

AGRICULTURE FOR USE OPTIMIZATION USE OPTIMIZATIONE USE OPTIMIZATION USE OPTIM		WHAT IF	THE IMPACT COULI	D BE	WHICH IS THE EQUIVALENT OF	DRIVEN BY
USE OPTIMIZATION adopted periodicinal griculture by 2030 adopted periodicinal griculture by 2030 Increased yields millions of tomes 100-800 1-4% of the total agriculture production ⁴⁴ GriG emissions ⁴⁷ Improved seeding and op use of inputs GriG emissions ⁴⁷ EVENCE 2030 Periodicinal griculture production million fame) 0-1% total agriculture GriG emissions ⁴⁷ Optimized vature use from optimized vature use from agriculture from agriculture from agriculture production walkefrom value from value from agriculture production value from value	AGRICULTURE FOR	farms (80-150		40-100		Input use optimization and machinery use optimization
2030 2030		adopted		100-300		Improved seeding and optimized use of inputs
Billions of cubic metres water withrawn for agriculture ⁴⁶ improved ingation system field visibility GENE-EDITING FOR MULTI-TRAIT SEED IMPROVEMENTS 10-15% of farms (60-100 million farms) chose to use gene-edited seeds by 2030 10-15% of farms (60-100 million farms) chose to use gene-edited seeds by 2030 100-400 million farms) chose to use microbiume 1-2% of the total agricultural production value ⁴⁹ Increased yield from impro seed genotype MICROBIOME TECHNOLOGIES TO ENHANCE CROP RESILIENCE 20-25% of farms (120-150 million farms) chose to use microbiume technologies by 2030 Increased income add microutinet 60-100 2-3% of the total agricultural production value ⁴⁹ Increased yield and reduc disease and drought, pest an cops MICROBIOME TECHNOLOGIES TO ENHANCE CROP RESILIENCE 20-25% of farms (120-150 million farms) chose to use microbiume technologies by 2030 Increased income Billions of dollars 60-100 2-3% of the total agricultural production value ⁴⁹ Increased yield and reduc disease BIOLOGICAL-BASED CROP PROTECTION NUTRIENTS FOR SOL MANAGEMENT 5-10% of farms (15-50 million farms) used biological and farms) used biological and farms) used biological and biological and farms) used biological and farms) used biological and farms) used biological and farms) used biological and micronutrients 10-50 Millions of tornes 0-1% of total agricultural agricultural production ⁴⁰ agricultural production ⁴⁰ assimilate nutrients Increased yield from the microbiume disease OFF-GRID RENEWABLE ENERGY STORAGE		0	emissions	5-20		Optimized use of inputs reduces the amount applied and runoffs
MULTI-TRAIT SEED IMPROVEMENTS fams (60-100 million farms) chose to use gene-edited seeds by 2030 fams (60-100 million ser) increased yields 100-400 1-5% of the total agricultural production ⁴⁰ increased yield from impre seed genotype MUCROBIOME TECHNOLOGIES TO ENHANCE CROP RESILIENCE 20-25% of farms (120-150 million farms) chose to use microbiome technologies by Increased yields 100-400 1-5% of the total agricultural production ⁴⁰ Increased rop resilience 1 disease and drought MICROBIOME TECHNOLOGIES TO ENHANCE CROP RESILIENCE 20-25% of farms (120-150 million farms) chose to use microbiome technologies by Increased vields millions of tonnes 60-100 2-3% of the total agricultural production ⁴⁰ uses ⁴⁰ Ability to biofortifyseeds a crops BIOLOGICAL-BASED NUTRIENTS FOR SOIL MANAGEMENT 5-10% of farms farms) used biological and micronutrients by 2030 Increased yields micronutrients 15-30 missions 0-1% of total agricultural agricultural production ⁴⁶ micronutrients Improved crop hashilite o micronutrients OFF-GRID NUTRIENTS FOR SOIL MANAGEMENT 5-10% of farms currently unable biological and biological				50-180	water withdrawn for	Optimized water use from improved irrigation systems and field visibility
gene-edited seeds by 2030 Increased yields for the total seed gene total mark agricultural production** Increased yield from impresed gene total mark agricultural production** Increased yield from impresed gene total mark agricultural production** MICROBIOME TECHNOLOGIES TO ENHANCE CROP 20-25% of farms (120-150 million soft onnes) Increased income agricultural production** Ability to biofortify seeds a crop set increased yield and reduc due from impresed gene total agricultural production** Ability to biofortify seeds a crop set increased yield and reduc due from for upth, pest an disease MICROBIOME TECHNOLOGIES TO ENHANCE CROP 20-25% of farms (120-150 million soft onnes) Increased yield and reduc due from for upth, pest an disease Ability to biofortify seeds a crop set increased yield and reduc due from for upth, pest an disease 2030 for set ouse to use microbiome technologies by 2030 Increased yield and reduc due from for upth, pest an disease Increased yield and reduc due from for upth, pest an disease Reduced GAG emissions 130-250 2-3% of the total agricultural production** Increased yield and reduc due from for upth, pest an disease Reduced GAG emissions 130-250 1-2% of total food loss from for upth, pest an disease and drought to biologicals and micronutrients Increased yield from the total agricultural production** Increased yield from the total disease and drought to biologicals and micronutrients Reduced GAG emissions 5-10% of farms total sec of CO2, eq.	MULTI-TRAIT SEED	farms (60-100 million farms)		40-100	agricultural production	Increased yield, and reduced loss from drought, pest and disease
Peduced food loss 5-20 1-2% of total food losses ⁶⁰ Increased crop resilience if disease and drought MICROBIOME TECHNOLOGIES TO ENHANCE CROP 20-25% of farms (120-150 million farms) chose to use microbiome technologies by 2030 Coressed vields farms (120-150 million farms) chose to use microbiome technologies by 2030 Increased vields farms (120-150 million farms) chose to use microbiome technologies by 2030 Increased vields farms (120-150 million farms) chose to use microbiome technologies by 2030 Increased vields farms (120-150 million farms) chose to use microbiome technologies by 2030 130-250 Feduced food loss farms (120-150 millions of tonnes 15-30 Feduced GhG emissions ⁴⁷ Increased vields form the micronutrients Increased vields form the micronutrients NUTRIENTS FOR SOIL MANAGEMENT 5-10% of farms to 2030 Increased vields farms (120-150 millions of connes 10-50 Feduced GhG emissions ⁴⁷ 0-1% of total agricultural gricultural production ⁴⁶ farms (120-150 millions of connes farms (120-150 millions of connes farms (120-150 millions of connes farms (120-150 millions of connes farms (120-150 millions of CO ₂ eq. 1-50 Feduced GhG emissions ⁴⁷ 0-1% of total agricultural for diage allowing farmers ti micronutrients OFF-GRID RENEWABLE ENERGY GENERATI		gene-edited		100-400		Increased yield from improved seed genotype
MICROBIOME TECHNOLOGIES TO ENHANCE CROP RESILIENCE 20-25% of farms (120-150 million farms) chose to use microbiome technologies by 2030 Increased income Billions of dollars 60-100 2-3% of the total agricultural production value ⁴⁹ Increased yield and reduc due from drought, pest an disease RESILIENCE Increased yields 130-250 2-3% of the total agricultural production ⁴⁶ Improved plant ability to assimilate nutrients Reduced food loss 5-20 1-2% of total food losses ⁵⁰ Improved plant ability to assimilate nutrients BIOLOGICAL-BASED CROP PROTECTION AND MICRO- NUTRIENTS FOR SOIL MANAGEMENT 5-10% of farms (15-50 million farms) used biologicals and micronutrients by 2030 10-50 0-1% of the total agricultural production ⁴⁶ Improved crop health lead increased yields from the unicronutrients micronutrients OFF-GRID RENEWABLE ENERGY GENERATION AND STORAGE FOR ACCESS TO 50-75% of farms currenty unable to access electricity (100- 150 million Increased income electricity (100- 150 million 20-100 1-3% of total agricultural production value ⁴⁹ Increased access to cold storage allowing farmerst of sale		,		5-20		Increased crop resilience to pest, disease and drought
TECHNOLOGIES TO farms (120-150 ENHANCE CROP farms (120-150 RESILIENCE million farms) icrobiome technologies by 2030 2030 Reduced food loss 5-20 Millions of tonnes 130-250 Reduced GhG 15-30 Millions of tonnes 15-30 Reduced GhG 15-30 Millions of tonnes 10-1% of total agricultural production ⁴⁶ Increased yields 130-250 Reduced GhG 15-30 OFF-GRID 5-10% of farms VUTRIENTS FOR SOIL Millions of CO ₂ eq. OFF-GRID 50-75% of farms Currently unable to access to access TO 50-75% of farms Currently unable caccess to cold STORAGE FOR 50-75% of farms Currently unable to access to access to access STORAGE FOR 50-75% of farms Currently unable to access to access to access to access to access to access to access <				20-100		Ability to biofortify seeds and crops
Microbiome technologies by 2030 microbiometechnologies by 2030 microbiometechnologies by 2030 microbiometechnologies by 2030 microbiometechnologies by 2030 microbiometechnologies by 2030 <th< td=""><td>TECHNOLOGIES TO ENHANCE CROP</td><td rowspan="3">farms (120-150 million farms) chose to use microbiome technologies by</td><td></td><td>60-100</td><td>agricultural production</td><td>Increased yield and reduced loss due from drought, pest and disease</td></th<>	TECHNOLOGIES TO ENHANCE CROP	farms (120-150 million farms) chose to use microbiome technologies by		60-100	agricultural production	Increased yield and reduced loss due from drought, pest and disease
2030 2030 Reduced food loss Millions of tonnes 5-20 1-2% of total food losses ⁵⁰ Increased crop resilience to disease and drought BIOLOGICAL-BASED CROP PROTECTION AND MICRO- NUTRIENTS FOR SOIL MANAGEMENT 5-10% of farms (15-50 million farms) used biologicals and micronutrients by 2030 Increased yields Millions of tonnes 10-50 0-1% of total agricultural agricultural production ⁴⁶ Improved crop health lead increased yields from the micronutrients OFF-GRID RENEWABLE ENERGY GENERATION AND STORAGE FOR 50-75% of farms currently unable to access electricity (100- 150 million Increased income Billions of dollars 20-100 1-3% of total agricultural production value ⁴⁹ Increased access to cold storage allowing farmers ti improve price realization a of sale	RESILIENCE			130-250		
emissions Megatonnes of CO2 eq. GhG emissions ⁴⁷ assimilate nutrients BIOLOGICAL-BASED CROP PROTECTION AND MICRO- NUTRIENTS FOR SOIL MANAGEMENT 5-10% of farms (15-50 million farms) used biologicals and micronutrients by 2030 Increased yields Millions of tonnes 10-50 0-1% of the total agricultural production ⁴⁶ Improved crop health lead increased yields from the unicronutrients by 2030 OFF-GRID RENEWABLE ENERGY GENERATION AND STORAGE FOR 50-75% of farms currently unable to access electricity (100- 150 million Increased income Billions of dollars 20-100 1-3% of total agricultural production value ⁴⁹ Increased access to cold storage allowing farmers t improve price realization a of sale	Ċ.			5-20		Increased crop resilience to pest, disease and drought
CROP PROTECTION AND MICRO- NUTRIENTS FOR SOIL MANAGEMENT (15-50 million farms) used biologicals and micronutrients by 2030 Millions of tonnes agricultural production ⁴⁶ increased yields from the u micronutrients OFF-GRID RENEWABLE ENERGY GENERATION AND STORAGE FOR 50-75% of farms currently unable to access electricity (100- 150 million Increased income Billions of dollars 20-100 1-3% of total agricultural production value ⁴⁹ Increased access to cold storage allowing farmers t improve price realization a of sale			emissions	15-30	0-1% of total agricultural GhG emissions ⁴⁷	
MANAGEMENT micronutrients Reduced GhG 1-5 0-1% of total agricultural Reduced use of fertilizers V000 V000 Prissions Megatonnes of CO2 eq. 1-5 0-1% of total agricultural Reduced use of fertilizers OFF-GRID S0-75% of farms Increased income 20-100 1-3% of total agricultural Increased access to cold STORAGE FOR 50-75% of farms Increased income 20-100 1-3% of total agricultural Increased access to cold STORAGE FOR 150 Increased income 150 150 150 150	CROP PROTECTION AND MICRO-	(15-50 million farms) used		10-50		Improved crop health leading to increased yields from the use of micronutrients
RENEWABLE ENERGY GENERATION AND currently unable to access Billions of dollars production value ⁴⁹ storage allowing farmers t improve price realization a of sale STORAGE FOR electricity (100- 150 million 150 million 150 million		micronutrients	emissions	1-5		Reduced use of fertilizers from the use of micronutrients
ACCESS TO 150 million	RENEWABLE ENERGY GENERATION AND	currently unable to access electricity (100- 150 million farms) gained access to off-grid		20-100		storage allowing farmers to improve price realization at time
ELECTRICITY farms) gained Increased yields 300-530 4-7% of the total Access to efficient irrigation agricultural production ⁴⁶ systems reducing the agric	ACCESS TO			300-530	4-7% of the total agricultural production ⁴⁶	Access to efficient irrigation systems reducing the amount of water wasted
electricity by 2030 Reduced food loss 10-15 0-1% of total food Access to cold storage				10-15		Access to cold storage increasing product shelf-life
Billions of cubic metres water withdrawn for systems reducing the amo				150-250	water withdrawn for	Access to efficient irrigation systems reducing the amount of water wasted (e.g. drip irrigation)

Scaling technology innovations

The challenge of scaling technology solutions in food systems

Food and agriculture systems, particularly in emerging markets, are decades behind several other industries on the technology adoption curve. It is extremely difficult to scale innovations because of the fragmented nature of the production landscape in emerging markets, customers' ability and willingness to pay, operational complexities and government interventions in markets to address the food security imperative.

In the case of technologies, the challenges are even greater because development and commercialization can be long, complicated and risky. It requires translating technology innovations into offerings that meet the needs of different types of customers, creating consumer and grower demand, navigating intellectual property regulations, finding upstream and downstream supply-chain partners and acquiring retailing talent with the right technological and managerial skills. Lack of incubation support and barriers to financing across the growth phases (from early-stage seed funding to patient growth capital) make it challenging to meet these imperatives.

Even if these challenges are resolved, it is hard to make these technology innovations ubiquitous. Very few companies developing innovative technologies can singlehandedly have a material impact on the desired outcome – inclusive, sustainable, efficient, and nutritious and healthy food systems. More likely, a multitude of organizations from the public and social sectors are needed to replicate the success of the technology innovators in other regions and value-chains.

Not surprisingly, many food systems technology innovations either fail to see the light of the day or reach any meaningful scale. According to the Kaufmann Foundation, only 1.1% of technology innovations across all sectors expand⁵². Our research suggests that food systems-focused technology innovations are experiencing a similar trend. Many innovative technology companies that started five years ago no longer exist.

Given these realities, all stakeholders – private sector, public sector, international organizations, non-profits, and donor and investment funds – need to make a concerted effort to scale innovative technologies with the potential to have a positive impact on food systems.

Innovation ecosystems support the development and scale of technologies

Crucial to scaling food systems technology innovations is the "innovation ecosystem" – an environment that enables innovators to engage in iterative processes with the goal of generating solutions for local challenges and scaling them up.

Key enablers to creating such an environment include:

- Access to flexible forms of capital from start-up to scale
- Technology and economic infrastructure
- Managerial and technical talent
- Assistance on technology and business model development
- Business support services
- Enabling policies and regulations
- A diverse mix of institutions academic institutions, business incubators, governments, philanthropic actors, private enterprises

The key to developing an innovation ecosystem is to determine the most pressing development and commercialization challenges in any given market and the conditions that need to be met to resolve them.

Technology innovators, on their own, are often unable to navigate these complexities. The public and social sectors can play a significant role in this regard. Universities, public research centers, government agencies, philanthropic foundations, and bilateral and multilateral agencies can all contribute the necessary knowledge and resources.

When it comes to creating innovation ecosystems, developed countries are generally at an advantage because they tend to have deeper banks of scientific knowledge, stronger enablers of high-growth entrepreneurship, larger pools of capital and more extensive support networks than developing countries. Technology innovation ecosystems, therefore, should be set up so that developed and developing countries can share assets. North-South and South-South exchanges will be crucial.

Scaling technologies, however, requires more than just providing support to individual innovators. Support structures need to be put in place to enable smallholder farmers to adopt the new technologies. Investments in basic agricultural and technology infrastructure (roads and bridges, storage and broadband or connectivity, respectively) as well as last-mile infrastructure are essential. Tax and regulatory policies are also critically important. Policies that curb harmful practices could spark major shifts in the way food is produced, handled, purchased and consumed and, subsequently, drive innovation.

An innovation ecosystem should be able to provide support in three key areas:

 Encouraging technology and business model innovation: Important to overcoming the challenges of creating and bringing products to market, technology innovators need to be nurtured in the early ideation and prototyping stages. More patient capital and blended financing models are essential, as is tailored support in a range of areas – from technical expertise to help in navigating intellectual property protection.

Numerous actions are needed to promote technology and business model innovation. It is important to build deep internal expertise and tailored networks of advisers and mentors. It is also important to establish innovation labs and/or market spaces to support product development, business models, financing and networking all under one roof. Similarly, innovation labs and experimental farms can be set up to provide entrepreneurs with a safe and confined space to test and learn in real conditions. Innovators that need to test their solutions in the field should be linked to organizations with strong community connections. Financing in the form of patient seed capital and loan guarantees is crucial, as is support in navigating the regulatory environment.

Scaling ideas in markets: The types of support needed to achieve scale will evolve over time. It may begin with just one firm that can provide access to financing and grow to include networks that can help address broader bottlenecks. Such networks can help with commercialization, consumer education, infrastructure development, and policy and regulatory changes. Designing space for pre-competitive models that combine core competencies of diverse institutions to scale impact, as well as support the growth of business models that share benefits and economic inclusion across agricultural value-chains, will be equally important.

More specifically, providing technical assistance and management support tailored to the needs of emerging markets is essential. Also important is supporting the growth of organizations that provide distribution, sales, marketing and after-sales service. Supporting innovative grower financing vehicles for large-ticket technologies will be crucial in addressing financing challenges. The adoption of quality standards should also be encouraged.

 Expanding into multiple markets: Replication of technology solutions outside the original market requires transferring technology and business model expertise from successful innovators to established businesses and/or to other innovators. It also requires building up the supply chain. Equally important, it requires the creation of supporting infrastructure, policies and regulatory environment.

To make such expansion possible, technology innovators will require help in identifying the right path to bring forward their breakthrough technologies. They will also need platforms and networks to facilitate productive connections with other entrepreneurs and established enterprises. Support in navigating issues ranging from patenting technology to negotiating transfer agreements will also be crucial.

In 2016, the United Nations World Food Programme (WFP) launched the WFP Innovation Accelerator. Based in Munich, Germany, the Accelerator identifies, nurtures and scales bold solutions to hunger globally. It helps WFP intrapreneurs and external start-ups and companies by providing financial support, access to a network of experts and a global field reach.

The Accelerator believes that the way forward in the fight against hunger lies in identifying and testing solutions in an agile way. It is a space where the world can find out what works and what doesn't in addressing hunger – a place where bold ideas can be tested.

Accelerating the pace of change by promoting complementary and aligned innovations

Technological interventions introduced in isolation run the risks of failing or having little systemic impact. By contrast, multiple complementary and aligned technological interventions can have a bigger impact while solving various challenges simultaneously. For example, mobile service delivery can provide farmers with access to bank accounts. But when combined with big data and analytics for insurance, as well as blockchain, it can provide farmers with a solution for payments, insurance and financing simultaneously. Similarly, mobile service delivery to provide farmers with agricultural information can on its own incrementally impact the system. Combined with access to gene-edited seeds or biological-based crop protection, it can generate much more meaningful impact. Put all four of the applications together and farmers are now able to finance the purchase of seeds and inputs, selected on the basis of accurate agroenvironmental information - all while enjoying the benefits of insurance.

In addition, aligning complementary innovations with other sectors such as health, environment and education can be mutually beneficial to food and adjacent systems. For example, innovations in education to improve consumer awareness plus innovations in health that incentivize consumers to eat healthier diets, thereby changing demand, can be combined with food-sensing technologies to provide consumers with nutrition and environmental information about the foods they purchase. Mobile applications that provide tailored information on these demand changes, using forecasting algorithms, can help farmers make more informed decisions.

Technologies are at different stages of development and countries are at different stages of adoption readiness. This makes it important to determine the requirements at each layer of the technology stack – the set of components or layers that provide both broad functionality and the scope to sequence different interventions.

To illustrate, consider Uber-like social economy platforms that provide farmers with mechanization or leasing services such as Hello Tractor, EM3 Agri Services or Trringo. At the bottom of the stack is the infrastructure and hardware required to enable GPS-capable tractors. From this, mapping capabilities were developed, which created the ability to link virtual and physical locations. Finally, applications such as EM3 Agri or Hello Tractor can layer onto these capabilities to bring mechanization services to smallholder farmers. In the same way, organizations need to think about sequential interventions in a way that creates base layers that are scalable and which players may layer onto in order to develop new solutions.

Global networks can play a significant role

Food systems have a unique set of needs that vary from market to market, and even by value-chain. It is relevant to develop new innovations in response to local needs and context and have a level of confidence and support to test those models for market application. More established systems offer substantive investments in scientific knowledge, a culture of entrepreneurship, significant pools of capital and strong support networks. Increasingly, the interconnectedness of markets across the globe require networks covering countries and regions. Likewise, stakeholders should consider where the talent, knowledge and ideas needed to build successful ventures are coming from, as well as the target markets in which these need to be deployed.

Inspiring stakeholders to act

Given the complexities in scaling technologies in food systems, there is a real need for all stakeholders to play a part in leveraging technologies to transform food systems. Some interventions can be done individually; others require collaboration among multiple stakeholders.



Governments play a vital role in creating business-enabling environments. They are responsible for adapting policy and regulations that support and promote technology innovations. In some instances, governments fund highimpact technology innovations as well as data collection and aggregation. They also have a critical role to play in raising consumer awareness.

Successful technology scaling requires investment in the digital and physical infrastructure required to reach rural areas. Digital infrastructure design can support technological scale (e.g. high throughput communications); physical infrastructure can target rural communities while also catering to emerging technologies. Technical assistance can accelerate the pace of technological adoption, especially at the farm level. Governments are uniquely positioned to promote farmer and consumer education that can help shift mindsets, improve technologies.

A systems approach to supportive policies can enable contributions to the Sustainable Development Goals, promoting more inclusive, sustainable, efficient, and nutritious and healthy food systems. Government policies aimed at increasing the impact of innovations need to promote a systems-level holistic agenda that can evaluate need, connect and incentivize innovations across many sectors and scale those with the highest impact.

Governments can adopt total-cost frameworks that consider a technology's full impact and can implement Pigouvian tax legislation to offset negative externalities.



The private sector can form new types of partnerships, promote start-up activity through intrapreneurship and investments and share data whenever possible.

Public-private partnerships have historically been effective at bringing together diverse stakeholders with common objectives. New types of partnerships could be used to accelerate technology transfers, encourage trust and accountability, and promote pre-competitive models that combine the core competencies of different institutions. For example, seed innovations so far have concentrated on developed countries. Making the seed intellectual property available to developing countries may lead to better seeds being developed for countries in need.

Promoting start-up activity can be done in many ways. Intrapreneurship is a proven model that can be beneficial to both corporations and start-ups. Corporate venture capital can provide start-ups with the necessary funding and mentorship required to successfully create and bring products to market.

Sharing data, too, is something the private sector can do to promote expansion. Aggregating data that companies have collected and putting it on open platforms while ensuring no competitive advantage is lost could prove immensely helpful to other organizations looking to scale their technologies.



Investors

Technologies offer promising opportunities to transform food systems. While instances of sizeable returns from greater opportunities exist, many commercial investors seeking to invest in technology innovations appear to have a more definite (and higher) expectation of financial returns than what innovations can offer. In addition, many innovative enterprises are still small, with total operating budgets of less than \$5 million. Their needs for capital can range from equity to debt, to working capital or even grants, depending on the task required to scale up or reach commercial viability. And the amounts required are likely to be substantially lower than the floor of most commercial investors. Investors will need generous amounts of patience, a willingness to tolerate some unpredictability in returns and, perhaps, some new vehicles for both finding and making relatively small commitments efficiently.



Donors are the only source of reliable and consistent longterm patient capital that tolerates lower-than-market returns and cushions sub-scale enterprises as they develop their business models.

Successful technology scaling may require donors to reorient some traditional models of promoting enterprises. They will need, for example, the ability to invest in and encourage large corporations to take a role. For many philanthropies, however, this raises justifiable qualms and legal issues and most aid donors are not equipped to make these kinds of investments.

The donors must use their capital in three important areas. First, they can help address the crucial capacitybuilding challenges that many technology innovators have. Innovation labs are an excellent way to provide such assistance. In addition, donors can provide flexible growth capital, especially in the early stages of technology development. This could be in the form of direct capital, or developing facilities that can either make direct investments or provide risk-mitigation mechanisms. Third, donors can drive a data and analytics effort to define impact metrics that will clarify which innovations work and to develop compelling cost and impact dimensions for the externalities of today's food systems. In addition, donors can also offer "sandboxes" of data for start-ups to test their innovations; such open-data platforms help accelerate experimentation and prototyping.

Without the right support, some technologies will not be used to improve the state of the world. The pace of technology deployment could be accelerated if noncompetitive actors in food systems shared intellectual property. North-South or South-South technology transfers or distribution partnerships could move mature tech solutions across geographies effectively. Technologies, such as microbiome and mobile pricing algorithms, could be deployed to benefit countries where they are currently unavailable. Different types of agreements could significantly shorten the discovery and development cycle of fundamental and applied research. Such agreements include university partnerships, intellectual property transfers, formal organizations and both private-private and public-private partnerships.



Individual actions from stakeholders are necessary but insufficient in supporting food systems transformation. The complexities of transforming food systems will require unprecedented cooperation among stakeholders and commitment towards common goals which can be accomplished by a special form of leadership: systems leadership. Systems leadership can play a catalytic role in bringing together a diverse set of stakeholders to align around a shared vision for change, empowering widespread innovation and action, and enabling mutual accountability.⁵³

Individual leaders and institutions across business, government and civil society can pursue their specific institutional interests in ways that also benefit the broader systems in which they operate, recognizing that, in the long term, the two are inextricably linked. Encouraging widespread adoption of this approach will require active facilitation, brokering and capacity-building to encourage systems leadership and systems thinking.

Multistakeholder partnerships are examples of systems leadership in practice that can help promote innovation ecosystems at the country and regional levels by engaging diverse stakeholders around a common vision, encouraging transparent and inclusive dialogue and facilitating collaboration and coordinated action.

There may be an opportunity to leverage such multistakeholder initiatives and platforms to foster innovation ecosystems for the 'Transformative Twelve' and other relevant, highly impactful technologies. These platforms will need to develop targeted action plans, outlining how they will incorporate and promote innovations in a way that supports a shared agenda to transform food systems.

Through its New Vision for Agriculture (NVA) initiative, the World Economic Forum is already playing a facilitating role in the effort to transform food systems. Engaging over 650 organizations, the NVA supports country-led multistakeholder collaborations in 21 countries worldwide. Together these efforts have catalyzed over 100 value-chain partnerships. The country-led partnerships are locally owned, aligned with country goals, and drive integrated value-chain activities in viable business cases to benefit all actors.

Conclusion

This report represents an initial effort to understand and illustrate how technologies can affect food systems. Although much more work remains to be done, several insights can be drawn from the effort to date. These include:

- Food systems are decades behind many other sectors in adopting technology innovation, particularly in developing countries. The fragmented nature of the production landscape in emerging markets, consumers' ability and willingness to pay, operational complexities throughout food systems and government interventions create significant barriers to the adoption and scale of technologies.
- The recent advancements in Fourth Industrial Revolution technologies present a major opportunity to accelerate food systems transformation. These technologies could fundamentally shape the demand landscape, enhance value-chain linkages and increase the effectiveness of the production landscape. While many of these technological innovations are in the early stages of development, these technologies could deliver significant positive impacts in food systems by 2030, if scaled properly.
- Current trends in global investments do not yet reflect the potential for disruption in demand-side innovations and in developing countries. Most investments in innovative technology applications are currently concentrated in developed countries, highlighting both the risk of unequal access to new solutions and the opportunities for developing countries if they can be effectively scaled. Also, many of today's technologies and innovations are focused on improving the production landscape, highlighting a gap and opportunity for demand-side innovations.
- Emerging technologies can have unintended consequences. The trade-offs and risks of scaling these technologies on health, the environment and biodiversity should be well understood and mitigated. Concerns over privacy and intellectual property rights also need to be addressed. Innovative governance models, greater research and public dialogue will be crucial in shaping and scaling these new technologies in ways that improve the state of the world.
- Technological interventions introduced in isolation run many risks. Innovations will have greater impact if complemented with innovations within and across other systems. Innovations introduced in isolation in food systems are likely to fail, so active participation from all stakeholders is essential. At the same time, complementary and aligned innovations in neighbouring systems such as health, education and the environment can accelerate the impact of innovations in food systems.

- Scaling emerging technologies could have a major impact on food systems. This will require a vibrant innovation ecosystem in which stakeholders including, governments, companies, investors, donors and systems leaders can collaborate to provide support to technology innovations across their life cycles. There is also a need to encourage global networks that could enable the crosspollination of ideas and learnings across markets and geographies.
- The role of systems leaders in enabling an innovation ecosystem cannot be overstated. It is essential to coordinate interventions among the diverse set of stakeholders within food systems towards solving common objectives. Systems leaders can do just that.
- Transforming food systems requires interventions beyond the disruptive technological innovations.
 Continued investments in low-tech interventions, creating new and bold policies, moving towards full-cost accounting, improving resource efficiency, influencing consumer behaviours, building trust and transparency, aligning towards common objectives and collaborating across siloes are all required to create the future we want.

As a next step, stakeholders will need to engage in a dialogue on how best to accelerate this agenda, including identifying technologies to be scaled, enabling innovations in policy and business models and determining geographies and markets where pilots can be designed and implemented. It will also be important to identify existing initiatives that can provide experimental platforms for these technology innovations.

The World Economic Forum's System Initiative on Shaping the Future of Food Security and Agriculture explores the potential to apply the opportunities and actions highlighted in this report through multistakeholder partnerships inspired and supported by the New Vision for Agriculture (NVA) initiative in Africa, Asia and Latin America. This will provide an opportunity to explore which technologies can contribute to country-led priorities and support the scaling of new and existing activities on the ground to advance impact.

We encourage and invite other initiatives and stakeholders to join in exploring the potential to strengthen food systems through technology innovation.

Annex: Methodology notes

Impact of technologies on food systems

It is important to note that the exercise of sizing the potential impact of individual technologies is at best a directional exercise. First, estimations of the adoption of technologies by 2030 depend on the maturity of the technology as well as other factors such as consumer acceptance, government regulation and efforts on behalf of the stakeholders to scale the technologies – all of which are difficult to predict accurately. Second, the impact generated by the technologies individually is also difficult to estimate. In fact, given how nascent some of these technologies are, impact estimations are often unavailable and were assessed based on publicly available information and closest comparable estimates. When literature was available, impact estimates ranged significantly - often driven by the specific agro-environmental conditions and circumstances of the local context. This exercise attempts to generalize at a global level and should be considered as directional and illustrative.

That being understood, it is easier to discuss implications if there is some quantification of impact, so we have made assumptions to provide a starting measure of potential impact with an optimistic mindset. These values should be seen as directional so that the conversation might be progressed.

To illustrate the potential effect of the highlighted technologies on food systems, the impact that could be realized by 2030 was evaluated. In all cases, the impact was calculated as a function of a baseline dataset, an estimated reach and an estimated impact.

Impact by 2030=(Baseline- Unadressable Value [Unit])*Est. Reach [%]*Est.impact [%]

Where,

- The "baseline" is the total value of the unit as it relates to food systems. This value was projected into 2030 proportionate to population growth unless otherwise stated in the assumptions.
- The "unaddressable value" is the portion of the baseline that already has access to the technology or that has access to a technology with similar attributes and benefits.
- The "estimated reach" is the portion of the addressable value that could adopt the technology by 2030.
 Given the uncertainty of predicting the reach of the technologies by 2030, a range was used to determine the overall adoption. Assumptions were made on a

country's income level as defined by the World Bank (high income, upper middle income, lower middle income, and low income).

— The "estimated impact" is the improvement that can be expected from those adopting the technology. Most of the impact estimations are based on literature and case studies and generalized to meet the global context. In cases where no literature was available, expert opinion and closest comparable estimations were used.

All assumptions follow – please note that any discrepancies in the calculations are due to the rounding and averaging of values.

Changing the shape of demand



What if...

Alternative proteins

tonnes of meat) with alternative proteins by 2030

Consumers chose to replace 10-15% of meat (40-60 million



30-50% of the consumers in developed countries used food scanning to determine expiration dates by 2030



10-15% of the overweight population (250-370 million people) followed personalized nutrition plans by 2030

				expiration dates by 2000	personalized nutrition plans by 2000
Lever	Reduced GhG Emissions Megatonnes of CO ₂ Eq.	Reduced water use Billion cubic metres	Freed land Million Hectares	Reduced food waste Million of tonnes	Reduced overweight population Millions of people
Baseline value	7,700	2,900 ³	2,8004	270 ⁶	2,500 ⁸
Un- addressa- ble	0	0	0	200-2207	0
Addressable value ¹³	7,700	2,900	2,800	50-70	2,500
Reach %	L	10-15 ¹¹]	30-5012	10-159
Impact baseline ¹⁴	600-1,000	270-400	250-400	15-35	250- 375
Impact, %	90-95 ²	80-90 ¹⁰	90-100 ¹⁰	80-90 ¹⁰	10-15 ¹⁰
Total impact ¹⁵	550-950	225-400	250-400	10-20	25-55
Drivers of impact	 Reduced emissions from the production of livestock and feed 	 Reduced water from the production of livestock and feed 	 Reduced number of livestock driving increased availability of land 	 Reduced domestic food waste from individualized and real-time expiration dates 	 Reduced number of overweight from tailored and individualized nutrition and diets
Other	 Improved health fro 	m reduced consumptior	n of meat	 Reduced food fraud from the ability to 	Improved health and longer lives

impacts

identify food composition and authenticity

 Improved food safety from ability to identify pathogens

Improved performance for athletes

1 Total emissions driven from livestock in 2030 calculated based on total population in 2030 (World Bank Database), average meat consumption per capita (OECD-FAO Agricultural Outlook 2016-2025), and average emissions per kg of meat [Environmental Working Group, Meat Eaters Guide: Methodology 2011); 2 Assumes the emissions from the production of alternative proteins is equivalent to the production of 3-5 kg of soybeans per kg produced; 3 Calculated based on the average consumption of water per kg of meat (Institute of Mechanical Engineering); 4 Calculated as total pastures and meadows (World Bank Database); 5 Assumes topal food waste, McKinsey, 2013; 7 Assumes total food waste form low income and lower middle income countries is in a ddressable (50 million tonnes), assumes 20-30% of food waste is driven by "use-by" or "sell-by" dates in developed countries (i.e., 70-80% of waste is un-addressable); 5 Ortessable, sources include: http://www.refd.com/dwinkistes/files/fung/ESS/20Technical%20 report%20dates_0.pdf; 8 Overweight values based on the Global Burden of Disease Study, 2015 (http://ghdx.healthdata.org/gbd-2015), estimations assume proportion of overweight stays the same over time; total number of overweigh in 2030 setimated using 2030 forecasted global population (World Bank Database); 9 Reach estimated to be 20-25% in high income countries, 10-15% in upper middle income countries, 5-10% in lower middle income countries, 5-10% of lower middle income countries, 5-10% of lower middle income countries, 5-10% of low report oper countries, 14 Environmental US in the production of alternative proteins; 12 Assumes that 15-20% of high income and upper middle income countries, 5-10% in lower middle income countries, 5-10% in lower expert opinon; 14 Assumes that 15-20% of high income countries; 13 Addressable value = Baseline value – un-addressable value; 14 Impact baseline = addressable value * reach; 15 Total impact = impact baseline * impact

Promoting value-chain linkages

	Mobile service delivery						data and anced analytics nsurance	loT for real-time supply chain transparency and traceability	Blockchain- enabled traceability				
What if		f farms in de million) usec			2030		m holdings without nto insurance (200- gs) by 2030	50-75% of supply chains in developed countries were controlled by IoT	Half of the world's supply chains were tracked by blockchain				
Lever	Increased income Billions of dollars	Increased yields Millions of metric tonnes	Reduced food loss Million metric tonnes	Reduced GhG emi- ssions Mega- tonnes CO ₂ eq.	Reduced water use Billions of cubic metres	Increased income Billions of dollars	Increased yields Millions of metric tonnes of food	Reduced food loss Million metric tonnes of food	Reduced food loss Million metric tonnes of food				
Baseline value	3,500 ¹	7,900 ⁴	3505	12,000 ⁶	3,500 ⁷	3,500 ¹	7,9004	360 ⁹	360 ⁹				
Un- addressable	1,900 ²	4,200 ²	150 ²	6,000 ²	1,500²	1,900 ² 4,200 ²		1,900 ² 4,200 ²		1,900 ² 4,200 ²		16010	0
Addressable value ¹⁶	1,600	3,700	200	6,000	2,000	1,600	3,700	200	360				
Reach %			70-90				50-75	50-75	40-50				
Impact baseline ¹⁷	1,100- 1,400	2,600- 3,300	140- 180	4,000- 5,500	1,300- 1,700	800-1,200	1,900-2,800	100-150	150-180				
Impact, %	10-15 ¹³	10-15 ¹⁴	15-35 ¹³	1-2 ¹⁵	3-6 ¹²	2-6 ⁸	2-6 ⁸	10-3011	5-15 ¹⁵				
Total impact ¹⁸	100-200	250-500	20-65	50-100	40-100	15-70	40-150	10-50	10-30				
Drivers of impact	Access to financial pay- ments, agri- cultural infor- mation, increased price from en- hanced market access	choice of inputs and seeds	Better farmer- trader coordi- nation and access to infor- mation (e.g., farmer helpline)	Increased access to agri- cultural infor- mation for better decision making	Increased access to agri- cultural infor- mation for better decision making	Increased willingness to take risk, experiment with new methods and technologies, and diversify crops		Improved ability to manage environmental conditions of transportation in real-time (e.g. temperature, humidity, gas) and better shelf-life management	Improved value-chain efficiency driven by improved collaboration and data visibility				
Other impacts	Improve	d financial ir	nclusion			 Income smooth allowing farmer livelihoods in se circumstances 	rs to maintain evere	 Ability to provide nutritional and environmental impacts of food Improved food quality Reduced wastage from accurate expiration dates 	 Reduced food fraud from ability to determine food authenticity Reduced food losses and impro-ved food safety driven by recalls Improved supply and demand matching leading to optimized food production and distribution Ability to provide nutritional and environmental impacts of food 				

1 Based on total agricultural production value from FAO, 2030 projection estimated based on population growth (World Bank Database); 2 Assumes that 100% of farmers in high income countries and 50% of farmers in upper middle income countries, and 10% of low income countries aready have access to similar services – based on the proxy of the percentage of the rural population with an account at a financial institution, % age 15+, (World Bank Database); 3 Assumes average margin of 15% compared to total agricultural production value, FAO (i.e. costs are 85% of the total agricultural production value); 4 Total agricultural ordunation growth (World Bank Database); 5 Includes only post-harvest losses; 6 2030 total agricultural production value); 4 Total agricultural ordunates and World Bank Database); 7 Total agricultural agricultural growth, World Bank Database); 7 Total agricultural forecasted to 2030 using linear regression – base data from FAO and World Bank Database; 7 Total agricultural forecasted to 2030 using linear regressions, https://www.ifama.org/resources/Documents/v19id/520150132.pdf; 9 Total processing, packaging, and distribution losses, estimated by McKinsey; 10 Excludes food waste from lower middle income and low income countries; 11 Large reduction in food loss during production, packaging, and transportation driven by the ability to control environmental contiditions (temperature, humidity, 13 Based on: https://www.vodafone.com/content/dan/vodafone/about/sustatian/base/155_aff/350636758060b8/67/586/60387c.pdf; 12 Based on: https://www.vodafone.com/content/dan/vodafone/about/sustatian/based on expert opinion; 16 Addressable value = Baseline value – un-addressable value; 17 Impact baseline = addressable value * reach; 18 Total impact = impact baseline * impact

Creating effective production systems

	F		on agricu nd water ation	lture for use	J.	Gen mult imp	ie-editing ti-trait se rove-me	bed	¢ *	techr	biome lologies hance ci ence	rop	crop mici	ogical-based protection and ronutrients for manage-ment		energ	rid renev ly genera itorage f ss to ele	ation or
What if	million		irms (80 dopted pr 130		million	farms) ୁ	is (60-10 shose to u eds by 20	use	million	farms) 🛛	is (120- - chose to nnologies	use	5-10% of farms farms) used biol micronutrients b	ogicals and	unable (100-1 access	to acce 50 millic	ners cun ss election farms) id renew 30	r icity gained
Lever	Redu- ced costs Billions of dollars	Increa- sed yields Millions of tonnes	ced GhG emi- ssions Mega- tonnes	Reclu- ced water use Billions of cubic metres	Incre- ased in- come Billions of dollars	Increa- sed yields Millions of tonnes	ced food	Redu- ced micro- nu- trient def. Millions people	Incre- ased in- come Billions of dollars	Incre- ased yields Millions of tonnes		Redu- ced GhG emi- ssions Megat onnes of CO ₂ eq.	Increased yields Millions of tonnes	Reduced GhG emissions Megatonnes of CO ₂ eq.	Incre- ased in- come Billions of dollars	Incre- ased yields Millions of tonnes		Redu- ced water use Billions of cubic metres
Baseline value	2,400¹	6,600 ⁴	750 ⁵	3,500 ⁶	2,80011	6,600 ⁴	450 ¹³	1,400 ¹⁴	2,80011	6,600 ⁴	450 ¹³	750 ⁵	6,60027	750 ²⁸	2,500 ²¹	6,600 ²⁷	350 ²⁴	3,500 ²⁶
Un- addressable	750²	1,950²	150²	1000 ²	0	0	0	0	0	0	0	0	0	0	2,150 ²²	5,200 ²²	250 ²²	2500 ²²
Addressable value ³³	1,650	6,000	500	2,500	2,800	6,600	450	1,400	2,800	6,600	450	750	6,600	750	350	1,400	100	1000
Reach %		15	5-30 ³]		10	-1517			2	0-25]	5-	1030		50	-75 ³¹	
Impact baseline ³⁴	450- 750	1,000- 2,000	125- 220	500- 1000	400- 550	900- 1,300	60- 90	100- 180	550- 700	1,300- 1,650	90- 120	150- 200	200- 550	25- 50	150- 300	700- 1000	50- 75	500- 750
Impact, %	10- 15 ⁸	10- 15 ⁹	5- 10 ¹⁰	10- 20 ⁷	10- 15 ¹²	10- 30 ¹⁹	5- 25 ¹⁶	20- 50 ¹⁵	10- 15 ¹⁸	10- 15 ¹⁸	5- 15 ²⁰	10- 15 ²⁰	5- 10 ²⁹	5- 10 ³²	10- 40 ²³	40- 50 ²³	15- 20 ²⁵	30- 40 ²³
Total impact ³⁵	40- 100	100- 300	5- 20	50- 180	40- 100	100- 400	5- 20	20- 100	60- 100	130- 250	5- 20	15- 30	10- 50	1- 5	20- 100	300- 530	10- 15	150- 250
Drivers of impact	Input use optimi- zation and machi- nery use optimi- zation	Impro- ved seed- ing, and optimi- zed use of inputs	Opti- mized use of inputs re- duces the a- mount ap- plied and runoffs	Op- timal water use from im- proved irriga- tion sys- tems and field visibi- lity	Increa- sed yield, and re- duced loss from drou- ght, pest and di- sease	Increa- sed yield from impro- ved seed geno- type	Increa- sed crop re- silienc e to pest, di- sease and drou- ght	Ability to bio- fortify seeds and crops	Increa- sed yield and re- duced loss due from drou- ght, pest and di- sease	Im- proved plant ability to assimi- late nu- trients	Increa- sed crop re- silienc e to pest, di- sease and drou- ght	Im- proved crop ability to assimi- late nu- trients	Improved crop health leading to increased yields from the use of micronutrients	Reduced use of fertilizers from the use of micronutrients	realiza- tion at	irriga- tion sys- tems re- ducing the a- mount of	to cold storage in- creasin g pro- duct shelf life	cient irriga-
Other impacts		osts of se	ome dep ervices ar		herbi Impro aesth	cide oved qua	ods lead		 Redu herbi 		of pestic	ide and	 reduce expos Replacement pesticides and 	of traditional d herbicides meficial effects	repla powe		of fossil fi nps and	ons from uel

1 Based on total crop production value from FAO multiplied by a margin of 15%, 2030 projection estimated based on population growth (World Bank Database); 2 Assumes 50% of farms in high income countries (http:// www.strust.com/usit/pages/agriculture-tech.aspx), 30% of farms in upper middle income, 20% of farms in lower middle income countries, 30-50% of farms in lower middle income countries with adapt precision agriculture adapt on the production forecasted to 2030 proportionally to population growth, FAO, World Bank Database; 5 Based on emissions generated from fertilizer use, FAO; 6 Total agriculturefreshwater withdrawals (World Bank Database), 2030 estimates forecasted based on population growth / Timpact estimates set estimates setted of (http://www.ustrust.com/ust/pages/agriculturedifers-conservation-opportunities; 9 Derived from multiple sources including: http://www.medpi.com/2071-1050/9/8/1339/htm; 8 Derived from multiple sources including: http://www.reacchpna.org/precision-agricultureoffers-conservation-opportunities; 10 Derived from multiple sources including: http://www.melex/imes.ow.com.au/agribusiness/decisiona/genetic-modification-segino-ustrue-offers-conservation-opportunities; 10 Derived from multiple sources including: http://www.melex/imes.ow.com.au/agribusiness/decisiona/genetic-modification-segino-ustrue-offers-conservation-opportunities; 10 Eased on total crop production value from FAO, 2030 projected based on population growth; 12 Based on total crop production value from FAO, 2030 projected based on population growth; 12 Based on total crop production from multiple sources including: http://www.melex/imes.sources.including: http://www.melex/imes.sources.including: http://www.melex/imes.sources.including: http://www.melex/imes.sources.including: http://www.melex/imes.sources.including: http://www.melex/imes.sources.including: http://www.melex/imes.sources.including: http://www.melex/imes.sources.including: http://www.melex/imes.sources.including: http://www.melex/imes.sources.inclu

Acknowledgements

Contributing experts

contributing expents		
Name	Organisation	Position
Kees Aarts	Protix	Chief Executive Officer
Adam Anders	Anterra Capital	Managing Partner
Debisi Araba	International Center for Tropical Agriculture (CIAT)	Regional Director, Africa
Wade Barnes	Farmers Edge	President and Chief Executive Officer
Tim Benton	University of Leeds	Dean for Strategic Research
Patrick Brown	Impossible Foods	Chief Executive Officer and Founder
Jim Butcher	Entegra Partners	Founder and Managing Partner
Pravin Chandrasekaran	OpalCrest	Chief Executive Officer
Kristin Coates	Second Muse	Partner and Strategy Development
Olaf Deutschbein	German Federal Ministry for Economic Cooperation (BMZ)	Federal Ministry of the Interior
Sabeen Dhanani	US Agency for International Development (USAID)	Deputy Team Coordinator, US Global Development Lab
Luis Diaz-Albertini	The Rockefeller Foundation	Strategy Team Project Manager
Grahame Dixie	Grow Asia	Executive Director
Michael Doane	The Nature Conservancy	Managing Director, Agriculture and Food Systems
Wiebe Draijer	Rabobank Group	Chairman of the Managing Board
Lorin Fries	World Economic Forum	Former Head, Global Food Systems Collaboration
Rikin Gandhi	Digital Green	Chief Executive Officer
Christine Gould	Indigo Agriculture	Market Development and Sustainability
Caleb Harper	Massachusetts Institute of Technology (MIT)	Principal Investigator, Director of OpenAg
Ajay Vir Jakhar	Bharat Krishak Samaj (Farmers' Forum India)	Chairman
Zhu Jing	Nanjing Agricultural University	Professor and Dean, College of Economics and Management
Mark Johnson	Descartes Labs	Chief Executive Officer
Hans Jöhr	Nestlé	Corporate Head of Agriculture
Van Jones	Hello Tractor	Co-Founder
Tony Kalm	One Acre Fund	President
Thomas Kaufmann	Evonik Industries AG	Head of Sustainability Development Nutrition
Mick Keyes	Hewlett Packard Enterprise (HPE)	Senior Architect
Bernhard Kowatsch	United Nations World Food Programme (WFP)	Head, Innovation Accelerator
Rob Leclerc	AgFunder	Co-Founder and Chief Executive Officer
John H. Lienhard V	Massachusetts Institute of Technology (MIT)	Abdul Latif Jameel Professor of Water and Food
Joe Mascaro	Planet	Director of Academic Programs

Hemendra Mathur	Bharat Innovation Fund	Managing Partner, Agribusinesses
Amit Mehra	RML (Reuters Market Light)	Founder
Christian Merz	Bill & Melinda Gates Foundation	Senior Program Officer Digital Solutions
Jane Nelson	Harvard Kennedy School, Harvard University	Director, Corporate Responsibility Initiative
Raymond C. Offenheiser	University of Notre Dame	Director
David Perry	Indigo Agriculture	President and Chief Executive Officer
Karen Plaut	College of Agriculture, Purdue University	Interim Dean
Beverley Postma	HarvestPlus	Chief Executive Officer
Kavita Prakash-Mani	WWF International	Practice Lead, Markets and Food
Abilasha Ramanan	ImpactVision	Chief Executive Officer
Kristin Groos Richmond	Revolution Foods	Co-Founder and Chief Executive Officer
David Rosenberg	AeroFarms	Co-Founder and Chief Executive Officer
Jinesh Shah	Omnivore Partners	Founding Partner
Arun Sharma	Infinite Potentials Consulting	Founder and Managing Director
Sanjay Sharma	MTR Foods Pvt. Ltd	Chief Executive Officer
Roy Steiner	Omidyar Network	Managing Director, Intellectual Capital
Ben Valk	Rabobank Group	Head, Food and Agriculture Partnership
Martien Van Nieuwkoop	The World Bank	Director, Agriculture
Teunis van Rheenen	International Food Policy Research Institute (IFPRI)	Head of Partnerships/Business Development
Juergen Voegele	The World Bank	Senior Director, Agriculture
Paul Votier	Grow Asia	Manager, Digital
Patrick Webb	Tufts University	Professor
Fokko Wientjes	Royal DSM NV	Vice-President, Nutrition, Emerging Markets
Janice Zdankus	Hewlett Packard Enterprise (HPE)	Vice-President, Quality

Stewardship Board on Food Security and Agriculture

African Development Bank (AfDB) Alliance for a Green Revolution in Africa (AGRA) Bayer Crop Science AG Bharat Krishak Samai (Farmers' Forum India) Cargill Inc. DuPont EAT Foundation Global Affairs Canada Government of Andhra Pradesh Government of Maharashtra Harvard Kennedy School of Government International Food Policy Research Institute (IFPRI) International Fund for Agricultural Development (IFAD) Louis Dreyfus Company Mercy Corps Ministry of Agriculture and Rural Development of Nigeria Ministry of Agriculture and Rural Development of Viet Nam Monsanto Company NEPAD Planning and Coordinating Agency Nestlé SA PepsiCo Inc. Rabobank Group Roval DSM NV Scaling Up Nutrition Movement Secretariat of Agriculture, Livestock, Rural Development, Fisheries and Food of Mexico Sinar Mas Agribusiness & Food Southern African Confederation of Agricultural Unions (SACAU) Syngenta International AG The Nature Conservancy The Rockefeller Foundation Unilever United Nations World Food Programme (WFP) University of Leeds UPL Ltd World Business Council for Sustainable Development (WBCSD) World Resources Institute (WRI) WWF International Yara International ASA

Global Future Council on Food Security and Agriculture

Bharat Krishak Samaj (Farmers' Forum India) City University London EAT Foundation EMATER-GO (Agency for Technical Assistance and Agriculture Research of the State of Goiás) Food, Agriculture and Natural Resources Policy Analysis Network (FANRPAN) International Center for Tropical Agriculture (CIAT) International Food Policy Research Institute (IFPRI) International Union for Conservation of Nature (IUCN) Massachusetts Institute of Technology (MIT) Nanjing Agricultural University National Institution for Transforming India (NITI) Aayog Protix Rabobank Group Royal DSM NV The Nature Conservancy

The Rockefeller Foundation The World Bank Tufts University Unilever University of Leeds University of Notre Dame World Health Organization (WHO) World Resources Institute (WRI)

Donors to the System Initiative on Shaping the Future of Food Security and Agriculture

The Government of Canada The Government of the Netherlands The Rockefeller Foundation The Wellcome Trust

Knowledge Partner

McKinsey & Company

Endnotes and references

¹ PitchBook, December 2017 – includes investments from all venture capital stages and corporation raised since 2010. ² "For Up to 800 Million Rural Poor, a Strong World

Bank Commitment to Agriculture," World Bank, 12 November 2014, http://www.worldbank.org/en/news/ feature/2014/11/12/for-up-to-800-million-rural-poor-astrong-world-bank-commitment-to-agriculture ³ "Food Quality and Food Safety," World Bank, 18 April

2017, http://www.worldbank.org/en/topic/food-guality-andfood-safety

⁴ "Sustainable Development Goals," Food and Agriculture Organization of the United Nations, 2017, http://www.fao. org/sustainable-development-goals/goals/goal-3/en/ ⁵ "Malnutrition," UNICEF, 2017, https://data.unicef.org/topic/

nutrition/malnutrition/#

⁶ World Bank 2014

⁷ "AQUASTAT," Food and Agriculture Organization of the United Nations, 2016, http://www.fao.org/nr/water/ aquastat/water use/index.stm

⁸ FAO 2017

⁹ FAO 2017

¹⁰ WorldBank Database, Access to electricity, rural (% of rural population) and rural population, 2014

¹¹ "An Economy for the 99%: It's time to build a human economy that benefits everyone, not just the privileged few," Oxfam International, January 2017, https://www.oxfam.org/ sites/www.oxfam.org/files/file attachments/bp-economyfor-99-percent-160117-en.pdf

¹² "Cultivating Equality: Delivering Just and Sustainable Food Systems in a Changing Climate," CGIAR, October 2015, https://cqspace.cqiar.org/rest/bitstreams/60485/retrieve ¹³ FAO 2017

¹⁴ "Food Loss and Food Waste," Food and Agriculture Organization of the United Nations, 2017, http://www.fao. org/food-loss-and-food-waste/en/

¹⁵ World Bank 2014

¹⁶ "The State of World Fisheries and Aquaculture 2016: Contributing to food security and nutrition for all," Food and Agriculture Organization of the United Nations, 2016, http:// www.fao.org/3/a-i5555e.pdf

¹⁷ "Global Tree Cover Loss Rose 51 Percent in 2016," World Resources Institute, 23 October 2017, http://www.wri.org/ blog/2017/10/global-tree-cover-loss-rose-51-percent-2016 ¹⁸ "Conflict and Food Security," International Food Policy Research Institute," 2017, http://www.ifpri.org/topic/conflictand-food-security

¹⁹ "Valuing the SDG Prize in Food and Agriculture: Unlocking Business Opportunities to Acceleration Sustainable and Inclusive Growth," Business and Sustainable Development Coalition, October 2016, http://s3.amazonaws.com/awsbsdc/Valuing-SDG-Food-Ag-Prize-Paper.pdf

²⁰ AlphaBeta, Valuing the SDG prize in food and agriculture: Unlocking Business Opportunities to Accelerate Sustainable and Inclusive Growth, Business and Sustainable

Development Commission, October 2016, http:// s3.amazonaws.com/aws-bsdc/Valuing-SDG-Food-Ag-Prize-Paper.pdf

²¹ United Nations Department of Economic and Social Affairs, "World population projected to reach 9.7 billion by 2050", July 2015, http://www.un.org/en/development/desa/ news/population/2015-report.html

²² Developing and middle-income countries have made significant progress in addressing these challenges over the past few decades. Together, commitments made in the 2009 G8 Summit, efforts by China, India and other emerging nations, and continued productivity gains in OECD countries have led to an unprecedented reduction in hunger and poverty levels worldwide. Innovative agriculture technologies and management practices, important changes in policies, and large investments have all played a role.

²³ FAO, "Smallholders and family farmers", 2012, http:// www.fao.org/fileadmin/templates/nr/sustainability_ pathways/docs/Factsheet SMALLHOLDERS.pdf

²⁴ Vermeulen, Sonia J., Campbell, Bruce M., and Ingram, John S. I., "Climate Change and Food Systems," Annual Review of Environment and Resources, 2012, https://sustainabledevelopment.un.org/content/ documents/881annurev.pdf

²⁵ Levels and Trends in Child Malnutrition, Unicef/WHO/ World Bank Group, 2017, https://data.unicef.org/wpcontent/uploads/2017/06/JME-2017_brochure_June-25.pdf ²⁶ "Food Quality and Food Safety," World Bank, 18 April 2017, http://www.worldbank.org/en/topic/food-guality-andfood-safetv

²⁷ World Economic Forum, "Shaping the Future of Global Food Systems: A Scenarios Analysis," January 2017, https://www.weforum.org/whitepapers/shaping-the-futureof-global-food-systems-a-scenarios-analysis

²⁸ According to the OECD's technology classification, based on R&D intensity relative to value added. OECD Directorate for Science, Technology, and Industry, ISIC REV. 3 Technology Intensity Definition, 2011, https://www.oecd. org/sti/ind/48350231.pdf

²⁹ Food and Agriculture Organization of the United Nations, Livestock's long shadow: Environmental Issues and Options, 2013, http://www.fao.org/docrep/010/a0701e/a0701e00. HTM

³⁰ Compared to total meadows, pastures, arable land and permanent crops, World Bank Database, 2014

³¹ Agriculture total emissions, FAO

³² Annual freshwater withdrawals, agriculture (% of total freshwater withdrawal), World Bank Database ³³ Defined as all food wasted post-consumption (i.e. excludes losses)

³⁴ Overweight values based on the Global Burden of Disease Study, 2015, http://ghdx.healthdata.org/gbd-2015

³⁵ Castillo, Maria Jose, Boucher, Stephen, and Carter, Michael, "Index Insurance: Using Public Data to Benefit Small - Scale Agriculture," International Food and Agribusiness Management Review, 2016, https://www. ifama.org/resources/Documents/v19ia/520150132.pdf ³⁶ New, Steve, "The Transparent Supply Chain," Harvard Business Review, 2010, https://hbr.org/2010/10/thetransparent-supply-chain

³⁷ Weston, Emma and Nolet, Weston, "From Bitcoin to Agriculture: How Can Farmers Benefit from Blockchain?" Agfunder News, 2016, https://agfundernews.com/frombitcoin-to-agriculture-how-can-farmers-benefit-fromblockchain6380.html

³⁸ Fairly, Peter, "The Ridiculous Amount of Energy It Takes to Run Bitcoin", IEEE Spectrum, 2017, https://spectrum.ieee. org/energy/policy/the-ridiculous-amount-of-energy-it-takesto-run-bitcoin

³⁹ Value of Agricultural Production, Total, FAO

⁴⁰ Total agricultural production includes crops, meat, milk, and eggs, FAO

⁴¹ Defined as all losses that happen pre-consumption (i.e., excludes waste)

⁴² Emissions, Agriculture Total, FAO

⁴³ Annual freshwater withdrawals, agriculture (% of total freshwater withdrawal), World Bank Database

⁴⁴ Although applications of precision farming exist for raising livestock, current estimates are based only on crop production.

 $^{\rm 45}$ Value of Agricultural Production, Total, FAO; assumes 15% profit margin for the average farmer

 $^{\rm 46}$ Total agricultural production includes crops, meat, milk, and eggs, FAO

⁴⁷ Emissions, Agriculture Total, FAO

⁴⁸ Annual freshwater withdrawals, agriculture (% of total freshwater withdrawal), World Bank Database

⁴⁹ Value of Agricultural Production, Total, FAO

 $^{\rm 50}$ Defined as all losses incurred pre-consumption (i.e., excludes waste)

⁵¹ Assumes 2 billion people are faced with malnutrition

⁵² Ewing Marion Kauffman Foundation "The Kauffman Index of Growth Entrepreneurship: National Trends", October

2017, http://www.kauffman.org/kauffman-index/reporting/-/media/8cbc2c338f81411ab3ac9a39b94c2ffa.ashx

⁵³ Nelson, Jane, "Tackling Global Challenges: Lessons in System Leadership from the World Economic Forum's New Vision for Agriculture Initiative," Harvard Kennedy School, 2016, https://www.hks.harvard.edu/sites/default/files/ centers/mrcbg/files/NVAReport.pdf

Select Bibliography

Agfunder, AgriFood Tech Investing Report: Midyear Review 2017, https://agfunder.com/research/agrifood-tech-investing-report-midyear-2017

Auerswald, Philip E., Enabling Entrepreneurial Ecosystems, Ewing Marion Kauffman Foundation, 2015, http:// www.kauffman.org/what-we-do/research/a-researchcompendium-entrepreneurship-ecosystems/enablingentrepreneurial-ecosystems

Center for Accelerating Innovation and Impact, Pathways to Scale: A guide for early-stage global health innovators on business models and partnership approaches to scale-up, 2016, https://www.usaid.gov/sites/default/files/ documents/1864/Pathways-to-Scale-Guide-508-final.pdf

Dalberg Global Development Advisors, Catalyzing Smallholder Agricultural Finance, 2012, http://archive.skoll. org/2012/12/10/catalyzing-smallholder-agricultural-finance/ Fairlie, Robert W., Morelix, Arnobio, Reedy, E. J., and Russell, Joshua, Kaufman Index: Startup Activity National Trends, Ewing Marion Kauffman Foundation, 2015, http:// www.kauffman.org/kauffman-index/reporting/startup-activity

Harrington, Ken, Entrepreneurial Ecosystem Momentum and Maturity: The Important Role of Entrepreneur Development Organizations and Their Activities, Ewing Marion Kauffman Foundation, 2017, http://www.kauffman.org/what-we-do/ research/2017/entrepreneurial-ecosystem-momentum-andmaturity

"The Initiative for Smallholder Finance, Technical Assistance for Smallholder Farmers: An Anatomy of the Market," Rural & Agricultural Finance Learning Lab, 2014, https://www. raflearning.org/post/technical-assistance-for-smallholderfarmers-anatomy-market

McKinsey Global Institute, Disruptive Technologies: Advances that will transform life, business, and the global economy, 2013, https://www.mckinsey.com/businessfunctions/digital-mckinsey/our-insights/disruptivetechnologies

Manfre, Christina, Finding the Best Fit: One Acre Fund's Integration of Digital Tools in Kenya, 2017, https://www.usaid.gov/digitalag/one-acre-fund-case-study

Manfre, Christina, Finding the Best Fit: Naatal Mbay, 2017, https://www.usaid.gov/digitalag/naata-mbay-case-study

Refed, A Roadmap to Reduce Food Waste by 20 Percent, 2016, https://www.refed.com/downloads/ReFED_ Report_2016.pdf

Rural & Agricultural Finance Learning Lab, The Business Case for Digitally-Enabled Smallholder Finance, 2016, https://www.raflearning.org/post/learning-brief-1-businesscase-for-digitally-enabled-smallholder-finance

Stanford Graduate School of Business, Technology in Agribusiness, 2017, https://www.gsb.stanford.edu/ faculty-research/publications/technology-agribusinessopportunities-drive-value

Stangler, Dane, Tareque, Inara S. and Morelix, Arnobio, Trends in Venture Capital, Angel Investments, and Crowdfunding across the Fifty Largest U.S. Metropolitan Areas, Ewing Marion Kauffman Foundation, 2016, http:// www.kauffman.org/what-we-do/research/2016/trends-inventure-capital-angel-investments-and-crowdfunding

Worsham, Erin, Clark, Catherin, and Fehrman, Robyn, Pivoting to Impact: Navigating the Road to Scale, 2017, https://www.mercycorps.org/research/scaling-pathwaysinsights-field-unlocking-impact-scale

Pisa, Michael, and Juden, Matt, "Blockchain and Economic Development: Hype vs. Reality", CGD Policy Paper 107, July 2017, https://www.cgdev.org/sites/default/files/blockchainand-economic-development-hype-vs-reality_0.pdf Kasireddy, Preethi, "Blockchains don't scale. Not today, at least. But there's hope.", Hackermoon, August 2017, https://hackernoon.com/blockchains-dont-scale-not-todayat-least-but-there-s-hope-2cb43946551a

Vota, Wayan, "Farmers Will Benefit Most from Mobile Financial Services", ICT Works, December 2016 https:// www.ictworks.org/farmers-will-benefit-most-from-mobilefinancial-services/

Vodaphone and Accenture, "Connected Agriculture: The role of mobile in driving efficiency and sustainability in the food and agriculture value-chain", 2011 http://www.vodafone. com/content/dam/vodafone/about/sustainability/2011/pdf/ connected_agriculture.pdf

Bale, J.S, van Lenteren, J.C, and Bigler, F, "Biological control and sustainable food production", 2007, https://www.ncbi.nlm.nih.gov/pmc/articles/PMC2610108/

Mittal, Surabhi, and Mehar, Mamta, How Mobile Phones Contribute to Growth of Small Farmers? Evidence from India, Quarterly Journal of International Agriculture 51, 2012, No. 3: 227-244, https://ageconsearch.umn.edu/ bitstream/155478/2/2_Mittal.pdf

Monks, Kieron, This 'Star Trek'-style molecular sensor fits in your hand, reads your food", 2014, http://www.cnn. com/2014/05/02/tech/innovation/molecular-sensor-fits-inyour-hand/index.html

CGIAR, and CCAFS, "Scaling up index insurance for smallholder farmers: Recent evidence and insights", CCAFS Report No. 14, https://cgspace.cgiar.org/bitstream/ handle/10568/53101/CCAFS_Report14.pdf

Food and Agriculture Organization of the United Nations, "FOOD AND AGRICULTURE: Driving action across the 2030 Agenda for Sustainable Development", 2017, http://www. fao.org/3/a-i7454e.pdf

Bloom, Jonathan, ""Sell By" Date Labels Confuse Customers, Increase Food Waste", May 2016, , National Geographic, http://theplate.nationalgeographic. com/2016/05/20/sell-by-date-labels-confuse-customersincrease-food-waste/

Vezina, Kendrick "Can farmers reduce toxic agricultural chemicals by tricking pests with pheromone-producing biotech plants?", Genetic Literacy Project, 2014, https://geneticliteracyproject.org/2014/02/27/how-to-cut-down-on-toxic-ag-chemicals-trick-pests-with-pheromone-producing-biotech-plants/

Casey, Michael, "How Blockchains Will Turn Supply Chains Into Demand Chains", November 2017, CoinDesk, https:// www.coindesk.com/blockchains-will-turn-supply-chainsdemand-chains/

Future Farming, "Gene editing: what can it deliver for agriculture?", September 2017, https://www.futurefarming.com/3079/gene-editing-can-deliver-agriculture/

Boncy, Alexis, "How gene editing will help solve the world's looming food crisis", The Week, March 2017, http:// theweek.com/articles/609946/how-gene-editing-help-solve-worlds-looming-food-crisis

Gearing, Mary, and Seim, Kristen, "Good as Gold: Can Golden Rice and Other Biofortified Crops Prevent Malnutrition?", Harvard University, August 2015, http://sitn. hms.harvard.edu/flash/2015/good-as-gold-can-golden-riceand-other-biofortified-crops-prevent-malnutrition/

Agriculture for Impact, "Biofortification", 2017, https:// ag4impact.org/sid/genetic-intensification/conventionalplant-breeding/biofortification/

Bouis, Howarth, and Saltzman, Amy, "Improving nutrition through biofortification: A review of evidence from HarvestPlus, 2003 through 2016", Global Food Security, Volume 12, March 2017, Pages 49-58, http://www. sciencedirect.com/science/article/pii/S2211912417300068

Bajpai, Prableen, "How Blockchain Technology Is Improving Food Supply Chains", NASDAQ, December 2016, http:// www.nasdaq.com/article/how-blockchain-technology-isimproving-food-supply-chains-cm718710

Bhattacharyyaa, Subhes C., Palitb, Debajit, "Mini-grid based off-grid electrification to enhance electricity access in developing countries: What policies may be required?", Energy Policy, Volume 94, July 2016, Pages 166-178, https://www.sciencedirect.com/science/article/pii/ S0301421516301781

Assunção, Juliano, Lipscomb, Molly, Mobarak, Ahmed M., and Szerman, Dimitri, "Electrification, Agricultural Productivity and Deforestation in Brazil", July 2014, http:// faculty.virginia.edu/mlipscomb/Molly_Lipscomb/Home_files/ brazil_elec_agri.pdf

Douma, Auke, "Collective potato cold storage facility for small-scale farmers in Bangladesh", OpenIDEO, June 2016, https://challenges.openideo.com/challenge/agriculturalinnovation/improve/communal-cold-storage-facility-andknowledge-center-for-small-scale-potato-farmers

European Academies Science Advisory Council, "Opportunities and challenges for research on food and nutrition security and agriculture in Europe", 2017, http:// www.easac.eu/fileadmin/PDF_s/reports_statements/Food_ Security/EASAC_FNSA_report_complete_Web.pdf



COMMITTED TO IMPROVING THE STATE OF THE WORLD

The World Economic Forum is an independent international organization committed to improving the state of the world by engaging business, political, academic and other leaders of society to shape global, regional and industry agendas.

Incorporated as a not-forprofit foundation in 1971 and headquartered in Geneva, Switzerland, the Forum is tied to no political, partisan or national interests

World Economic Forum 91-93 route de la Capite CH-1223 Cologny/Geneva Switzerland

Tel.: +41 (0) 22 869 1212 Fax: +41 (0) 22 786 2744

contact@weforum.org www.weforum.org